stylex

YOOM

PRICE LIST April 7, 2025

General Information

STYLEX PRICE LIST

GENERAL INFORMATION

Terms

Net 30 days from date of invoice, F. O. B. Delanco, New Jersey.

Damaged Shipments

All Stylex products are carefully inspected before they are packed in sturdy cartons designed to satisfy shipping requirements. Stylex is not responsible for damage in shipment. The transportation company assumes responsibility for delivering products to you in good condition when the bill of lading is signed. You protect yourself by refusing shipments showing damage or shortage until transportation company has noted on the delivery sheet the extent of damage or shortage. Concealed damage should be reported to the carrier as soon as discovered, but no later than 5 days after receiving shipment.

Return/Restocking Policy

Return shipments will not be accepted unless specifically authorized by Stylex in writing. The Return Authorization number should be clearly marked on the carton. The customer returning Stylex products is responsible for return shipping costs. Merchandise must be returned unused. Returned merchandise is subject to a 35% restocking fee.

Special Products

Modifications to standard products will be considered for large runs. Contact factory for price quotations.

Design Changes

In keeping with modern manufacturing advances, Stylex reserves the right to incorporate minor modifications and design changes in products without notice.

Cancellation/Change Order Policy

Regarding requests for order cancellation and/or order modification, please be advised that no charges will be applied before production, unless inventory has been specifically requisitioned to fulfill your order. Once orders proceed to the production phase, they cannot be altered or canceled under any circumstances. All requests for order cancellations or order changes must be submitted in writing and will only be considered valid upon approval by Stylex.

WARRANTY

Except as provided below, Stylex warrants exclusively to the original Purchaser of our product that all parts, under normal use and service, will be free from defects in workmanship and material for a period of ten (10) years from the date of purchase. "Normal use and service" means that the product will be used in a typical office environment for 40-45 hours per week.

This warranty is subject to the following limitations, exclusions and provisions:

Limitations involving materials and components:

Wood components of plywood stacking chairs

(such as Brooks and Welcome) 5 years

Upholstery

(including mesh used for Click, F4, Insight, and Zephyr 3 years

SAVA Mesh

10 years

Pneumatic Cylinders

3 years

COM Upholstery

No warranty

Stylex makes every effort to ensure that the COM Upholstery it approves is suitable for the intended use. Nevertheless, we will not warrant, and assume no responsibility for, the durability or tailoring quality of any COM or COL. If you have any concerns about the ultimate appearance of any covering, please order an upholstered sample.

Painted Stack Chair Frames

No Warranty

We will not warrant the finish of painted stack chair frames against damage from stacking. Please order chrome frames for chairs that will be stacked.

Felt Glides

No warranty

Due to the different surfaces on which felt glides may be used, we cannot warrant their durability over time.

If this product fails during normal use and service within the applicable warranty period (other than through normal wear and tear), please submit a warranty claim at stylexdesign.com/warranty-claim/. Quantity, model details, description of issue, and Stylex certified labels are required for submission. PLEASE DO NOT RETURN PARTS OR THE PRODUCT TO STYLEX UNLESS INSTRUCTED TO DO SO BY STYLEX. Stylex will, at its discretion, either repair or replace the defective product or part at no cost. Labor requests must receive approval and will be authorized on a case-bycase basis. We will only reimburse for labor costs directly incurred, excluding any travel-related expenses. Purchaser may be required (at the option of Stylex) to return to Stylex at Purchaser's expense any defective part with all freight or shipping charges prepaid. The foregoing warranty shall be void if the product has been altered or repaired (other than by Stylex). The warranty does not cover damage to the product caused by accident, neglect, misuse, abuse, modification to the product by anyone other than Stylex or damage caused by use of the product for a purpose other than that for which it was designed. This warranty extends only to the original Purchaser of the product.

No Other Warranties

This warranty is in lieu of all other warranties, expressed or implied, including, but not limited to, implied warranties of merchantability and fitness for a particular purpose. The rights and remedies provided herein are the exclusive rights and remedies of the original purchaser of the product.

No Liability For Damages

In no event shall Stylex or its suppliers be responsible or liable for any special, indirect, consequential, or incidental damages. In no event shall the liability of Stylex exceed the actual purchase price paid to Stylex for the product.

Out of Warranty Products

For all products no longer covered by our warranty, please refer to our Design for Durability and Upgradability Policy. Contact your Account Manager if you would like to purchase any replaceable components to further extend the life of any Stylex seating product. This warranty applies to all Stylex products purchased on April 13, 2018, and thereafter.

PRODUCT TAKE BACK PROGRAM

In order to be good stewards of our products, Stylex offers a pathway towards a Product Take Back Program as a more viable solution to the end of our products' originally intended life.

Stylex supports the sustainable programs of ANEW and offers their added value to our clients through a comprehensive take-back solution for surplus office furniture and materials of any kind, in any condition. AN EW is a 501(c)(3) non-profit organization that exists to provide companies with smart, cost effective alternatives for their surplus furniture and other items with the priority of matching it to non-profits, public agencies and the underserved, within the local community of the project site. Corporate Social Responsibility is raised while the impact on the environment is lowered by diverting products and materials otherwise destined for landfill.

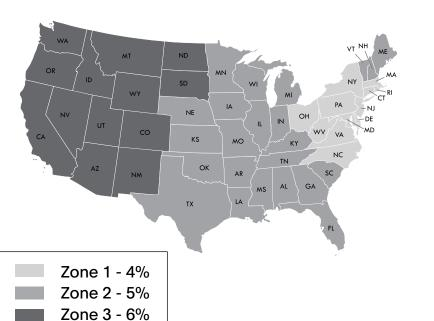
Stylex is proud to offer ANEW to customers dedicated to strengthening their community network by repurposing their furniture, fixtures and architectural materials to those in need. In 2014, Stylex committed to making this relationship a part of our strategic sales strategy. Visit www.anewfound.org to find out more.

To initiate a Product Take Back strategy through ANEW, contact Stylex Account Management at 800-257-5742.

For other end of life recovery options, please see our Product Disassembly Instructions and End of Life Recovery Options documents available on our website in the resources section of each product in our line.

FREIGHT PROGRAM

Freight charges will be calculated as a percentage of the net product price and added to the invoice at the time of shipment. The continental United States has been divided into three zones. Please use the map below to determine freight charges for the product's destination. Minimum freight charge is \$250. Please let us know if you will be shipping to a residential address or require inside delivery as this requires an additional fee. Also please note we need to be made aware if a liftgate is required prior to delivery. If any requests are made at the time of delivery, applicable charges will apply.



ZONE 1 - 4%

Connecticut Delaware New York **New Jersey** Maryland Massachusetts North Carolina Ohio Pennsylvania Rhode Island Virginia Washington D.C.

West Virginia

ZONE 2 - 5%

Florida

Georgia

Iowa

Illinois

Indiana

Kansas

Kentucky

Louisiana

Nebraska

Oklahoma

Michigan

Minnesota

Mississippi

Tennessee

Vermont

Wisconsin

Texas

South Carolina

Missouri

Maine

New Hampshire

ZONE 3 - 6% Alabama Arizona California **Arkansas** Canada, Ontario Colorado Canada, Quebec Idaho Montana

Nevada **New Mexico** North Dakota Oregon

South Dakota Washington Wyoming

Quote Per Project

Alaska Hawaii Canada (outside Ontario & Quebec) Mexico

General Information

STYLEX PRICE LIST

TEXTILE PARTNERS & APPROVALS

Textile Partners

To customize your furniture performance needs and design vision, Stylex offers a wide selection of in-graded leathers and textiles from Grades A through Y. We've partnered with leading manufacturers on the options, focusing on color, price, durability, and construction. To view our partners and explore our digital carded program with broadly approved textiles, visit this page. We stand by these textiles: They're tried and tested, and will effortlessly fit into any design aesthetic.

Textile Approvals

All textiles must be approved for the product you are specifying. For the related approved textile lists, visit **this page**.

CAL 117 AND 133 COMPLIANCE

CAL 117-2013

CAL 117-2013 compliance is a requirement for all textiles applied on our seating products. All Stylex seating products meet this standard.

CAL 133

Most Stylex seating can be ordered to meet the requirements of CAL 133. When ordering, simply specify "CAL 133 compliance required". The upcharge for this option is \$54 list per yard. Please refer to the COM yardage of each model to determine the number of yards required. We do frequently require full-scale burn tests in order to certify CAL 133 before an order will be accepted. Such burn tests may increase normal lead times and do carry additional charges. Please contact your Stylex account manager for details.

CUSTOMER'S OWN MATERIAL/LEATHER

Customer's own material (COM) and customer's own leather (COL) will generally be upholstered at the price designated in each product's price list. Please be advised, however, that we specifically reserve the right to charge a higher price when we determine that special circumstances, such as unusual repeats or challenging materials, present themselves. All orders for custom coverings must be approved by Stylex before they will be accepted for production. To submit proposed textile for approval, please use the COM form https://example.com/here.com

Special Note:

We assume no responsibility for the durability or tailoring quality of any COM or COL. Directional covers in particular may not meet your satisfaction due to the design of certain products. Please be advised that COM and COL orders are not subject to return. If you have doubts about the ultimate appearance of certain coverings, please order a sample done with that specific COM or COL. In addition, while we inspect fabrics for mill imperfections, some are difficult to recognize. We cannot be responsible for defects, color inaccuracies, dye lot variations, or other flaws.

Under no circumstances will we be responsible for COM shortages, flaws, or other such problems. Finally, it is not our responsibility to police the receipt of COM's in order to meet delivery deadlines, and we assume our customers are aware of any undue delay in the shipment of their COM fabrics.

COM fabric and COL leather should be sent prepaid to:

Attn: COM/COL - [Your Stylex PO #]

740 Coopertown Road Delanco, NJ 08075

All COM/COL sent to Stylex must be accompanied with a packing list which indicates the dealers' name, Stylex corresponding PO number, sales order number, COM/COL supplier name, textile pattern, colorway and shipped quantity. Stylex requires COM to be sent in as continuous yardage in the same dielot.

Yardage requirements shown in the price list are based on non-directional goods of 54" width. Fabrics less than 54" wide or those requiring matching (stripes, prints, or large patterned designs) call for additional yardage. We will be happy to supply yardage requirements for large quantities where economies may be realized.

Add the following yardage for stripes, plaids, or patterns with repeats:

Fabric Width	Plain Fabric	2-14" Repeat	15-24" Repeat	25-27" Repeat	28-36" Repeat
54"	0%	10%	15%	20%	25%
50"	10%	20%	25%	30%	35%
48"	15%	25%	30%	35%	40%
45"	40%	50%	55%	60%	65%
36"	50%	60%	65%	70%	75%

COM/COL FORM

To avoid delay in processing COM orders we request that you submit a sample of your COM textile stapled to this form which can be downloaded **here**. If a textile has a stripe or design, the size of the repeat should be indicated. Please indicate the textile supplier's name, textile number, and color. Also indicate the Stylex product on which the textile will be used. If a certain direction of application is required, please ensure that information is communicated directly to your Stylex account manager.

The fabric supplier must indicate on his shipping labels the dealer name and purchase order number as well as the Stylex model number.

Please Note:

No order may be entered into production or have a shipping date assigned until all related COM is received at the factory.



CENTER OF STRIPE OR DESIGN

TOP OF CHAIR	TOP OF CHAIR

1. Size of Repeat		
2. Textile Supplier		
3. Textile Number		
4. Color		
5. Stylex Product		

Yoom

Contents

COLORS, MATERIALS, AND FINISHES	5
STATEMENT OF LINE	6
OPTIONS AND UPHOLSTERY	7
POWER	8
SPECIFICATION INFORMATION	10
DIMENSIONS	12
IDEA STARTERS	14


HOW TO ORDER	15
YOOM: MODULAR LOUNGE	16
YOOM: PRE-CONFIGURED LOUNGE	25
YOOM SOFT: MODULAR LOUNGE	32
YOOM SOFT: PRE-CONFIGURED LOUNGE	41
MODULAR PRIVACY SCREEN	48
MODULAR TABLE	49

CLICK THE TITLES ABOVE TO NAVIGATE THROUGH THE DOCUMENT PRODUCT HEADERS ON SUBSEQUENT PAGES LINK BACK TO THIS PAGE



POWDER COATED METAL

(DG)



POLISHED METAL



POLISHED ALUMINUM (AL)

SOLID WOOD - TABLES



NATURAL MAPLE (83)



WHITE OAK

(81)

WALNUT



OPAQUE BLACK (87)



SPECIFICATION GUIDE: STATEMENT OF LINE

Yoom Soft, Rolled

4 styles. All styles of to the modular and components below	stand-alone												
MODULAR							PRE-CONFIGI	JRED					
Seats	Single	Single Full	Narrow	Quarter Round 36	Quarter Round 40	Quarter Round 44	Single Chairs	Armless	Low Arms	High Arms	Full Armless	Full Low Arms	Full High Arms
Offered in rolled front and rolled side.	Double	Double Full*	Chaise Right*	Chaise Left*	Half Round 62	Half Round 71			R Arm Low	R Arm High		Full R Arm Low	Full R Arm High
Backs	Single	Single High	Single Thick	Narrow	Narrow High				L Arm Low	L Arm High		Full L Arm Low	Full L Arm High
	Back to Back	Back to Back High	Back to Back Thick	Narrow Back to Back	Narrow Back to Back			Corner	Narrow				
					High								
	Double	Double High	Corner				Double Chairs	Armless	Low Arms	High Arms	Full Armless	Full Low Arms	Full High Arms
Arms	Single Low	Single High**	**Single High Arm is the	Single Low Wide			Chaises				Chaise	Chaise Left	
			same model as Single Back.								Right	Leit	
Privacy Screens & Tables	25"	34"	43"	Small Table	Large Table								
w idnica													

Yoom Soft, Boxed

OVERVIEW

Yoom is offered in the following

Yoom, Boxed

Yoom, Rolled

PRODUCT INFORMATION

Design

Stylex/Anthony Land

Construction

Yoom utilizes foam within its construction offering a tailored look, while Yoom Soft utilizes both foam and a down cover, creating a lived in, relaxed look with visible comfort wrinkles.

Glides

Yoom is available with 3 glide options: plastic (recommended for easier movement on carpet), felt (recommended for easier movement on hard floors), and rubber (recommended for static positioning). There is 1" of clearance between the floor and all Yoom components.

Casters

Self Locking Casters automatically brake when body weight is applied to the seat surface. Available with soft wheels.

Round Metal Legs

Yoom round metal legs increase seating height by 2". Legs are available in all standard Stylex powder paint and polished aluminum finishes.

Ganging

All individual units may be connected to one another with the use of a forked latch system.

Tables

Yoom is available with small and large table options that come in 4 standard wood finish options.

Testing

Manufactured to comply with:
ANSI/BIFMA X5.4 Public and Lounge Seating Standard

Environment

Greenguard Gold Certified LEVEL® 2



SPECIFICATION GUIDE: OPTIONS AND UPHOLSTERY

OPTIONS

Glide OptionsPlastic, Felt, or Rubber

Caster Options
Hard or Soft Wheel
(Available on Yoom single seats
and chairs without arms only.)

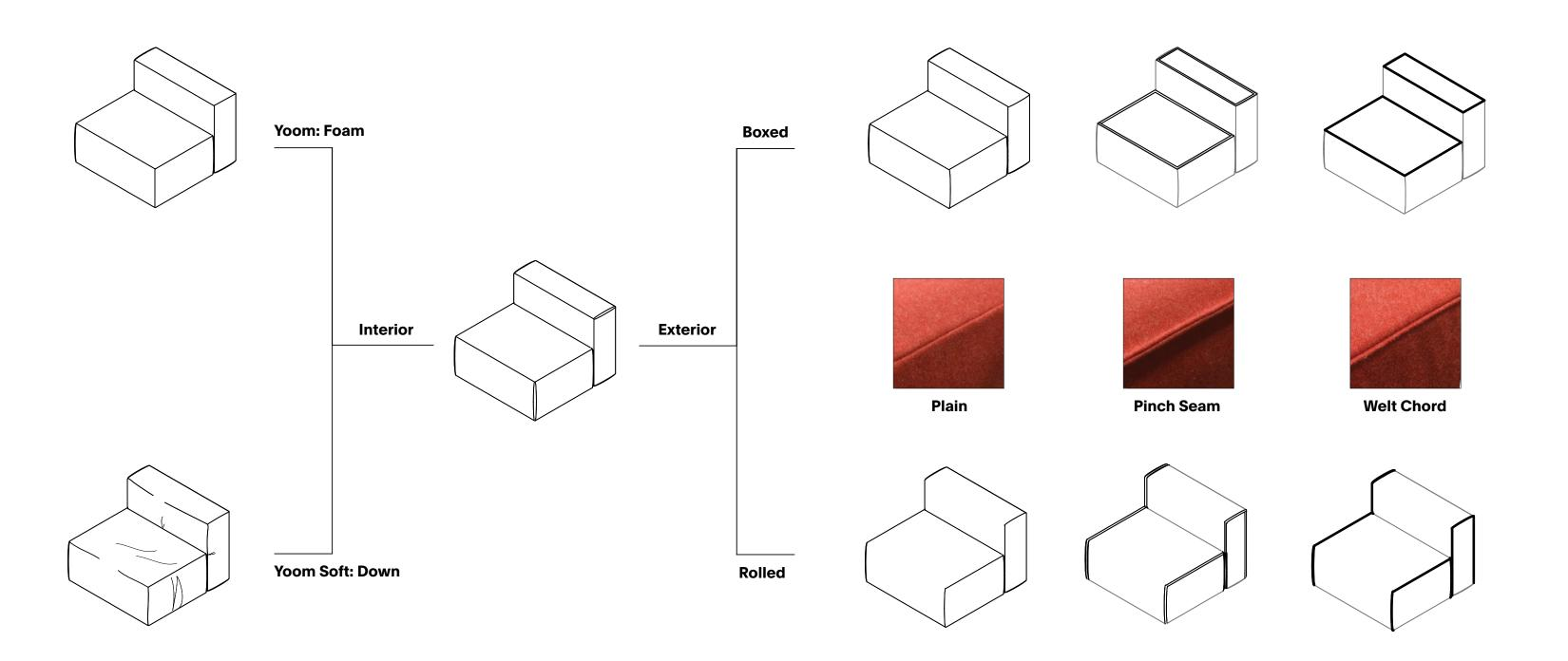
Round Metal Leg

Available in standard Stylex powder paints and Polished AL

Ganging

Forked Latch System

UPHOLSTERY



PRODUCT INFORMATION

Design

Stylex/Anthony Land

Construction

Yoom utilizes foam within its construction offering a tailored look, while Yoom Soft utilizes both foam and a down cover, creating a lived in, relaxed look with visible comfort wrinkles.

Glides

Yoom is available with 3 glide options: plastic (recommended for easier movement on carpet), felt (recommended for easier movement on hard floors), and rubber (recommended for static positioning). There is 1" of clearance between the floor and all Yoom components.

Casters

Self Locking Casters automatically brake when body weight is applied to the seat surface. Available with soft wheels.

Round Metal Legs

Yoom round metal legs increase seating height by 2". Legs are available in all standard Stylex powder paint and polished aluminum finishes.

Ganging

All individual units may be connected to one another with the use of a forked latch system. Yoom utlizes a ganging system that causes foam compression. For precise ganged layout dimensions, please reach out to: designapplication@ stylexseating.com

Testing

Manufactured to comply with:
ANSI/BIFMA X5.4 Public and Lounge Seating Standard

Environment

Greenguard Gold Certified LEVEL® 2



SPECIFICATION GUIDE: POWER - SEATS

POWER PORTS		RIGHT		FRONT			LEFT		REAR	
Single Seat	No. 100 May 10	Position 5 C15/H15	Postion 4 C14/H14	Position C13/H		Postion 2 C12/H12	Position 1 C11/H11	Postion 8 C18/H18		Postion 7 C17/H17
Single Chair		Position 5 C15/H15	Postion 4 C14/H14	Position C13/H		Postion 2 C12/H12	Position 1 C11/H11	Postion 8 C18/H18	NO PORTS	
Single Chair w/ Arms		No Ports		Position C13/H		Postion 2 C12/H12	No Ports		No Ports	
Single Chair w/ Left Arm		Position 5 C15/H15	Postion 4 C14/H14	Position C13/H		Postion 2 C12/H12	No Ports		No Ports	
Single Chair w/ Right Arm		No Ports		Position C13/H		Postion 2 C12/H12	Position 1 C11/H11	Postion 8 C18/H18	IND PARTS	
To Order Power S	elect Below	I					I			
1. Length and Har	ness End		2. Position		3. Power Port Fir	nish				
Length and	d Harness End		Position See	above for	Standard	Powder Coated I	Vietal			
	ENGTH W/NEMA 5-15P P (FOR HARDWIRING)		1 POSITION 1 pow	er port location rictions	BL BLUE BM BLACK MA CP CHAMPAG DB DARK BRO DG DARK GRA DP DUSTY PIN DS DARK SAG	NE NZE Y	LL LILAC GRAY LP LIGHT PISTACHIO LR LIPSTICK RED MB MIDNIGHT BLUE MG MEADOW GREEN MK MILK MS METALLIC SILVER	PY P RO R RR R SB S SD S	PALE YELLOW RED ORANGE RUSTY RED SOFT BLUE SAND EERRACOTTA	
		<u>-</u>	7 POSITION 7 8 POSITION 8		DS DARK SAG		MS METALLIC SILVER NK NICKEL		AUPE	

PRODUCT INFORMATION

Design

In-Seat Power Ports With 10' Cord

Power Port Cord Length and Harness End

C1X has a 10' power cord w/ NEMA 5-15P H1X 12' BX whip (for hardwiring)

Power Port Location

The power port location is determined by its last digit.

Examples:

- A C14 power port has a 10' power cord and is located on the right side of a chair, as determined from a seated position, or the right forward position of a bench.
- A C11 power port has a 10' power cord and is located on the left side of a chair, as determined from a seated position, or the left forward position of a bench.

Multiple power ports may be ordered per unit. The pricing shown is for each power port ordered.

In-Seat Power Port Finish

Select power port finish from one of the standard Stylex powder paints.

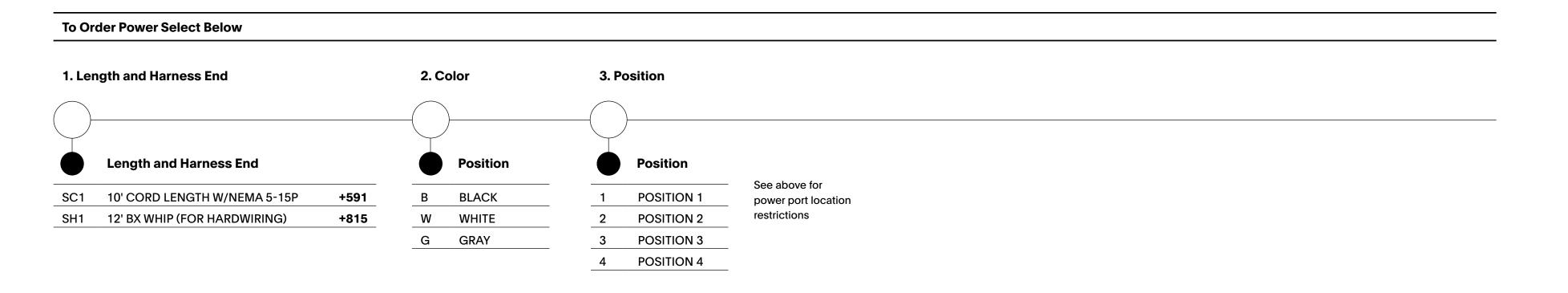
Power In Chairs And Benches

You can specify power units to be hardwired or equipped with a 3-prong plug. These units feature one USB-A port, one USB-C port, and a standard grounded 3-prong electrical outlet.



SPECIFICATION GUIDE: POWER - TABLES

POWER PORTS	POSITION 1	POSITION 2	POSITION 3	POSITION 4	
Table	Left or Right	Left <u>and</u> Right	Front or Back	Front and Back	



PRODUCT INFORMATION

Design

In-Table Power Ports With 10' Cord

Power Port Cord Length and Harness End

C1X has a 10' power cord w/ NEMA 5-15P H1X 12' BX whip (for hardwiring)

Power Port Location

The power port location is determined by its last digit.

Multiple power ports may be ordered per unit. The pricing shown is for each power port ordered.

In-Table Power Port Finish

Select power port finish from three options - Black, White or Gray.

Power In Tables

You can specify power units to be hardwired or equipped with a 3-prong plug. These units feature one USB-A port, one USB-C port, and a standard grounded 3-prong electrical outlet.



SPECIFICATION GUIDE: ROLLED SIDE

ROLLED SIDE	
Double Seat Rolled Side	
Double Full Seat Rolled Side	
Chaise Seat (right shown) Rolled Side	

PRODUCT INFORMATION

Rolled Side

The option of a 'Rolled Side' is offered on Double Seats, Double Full Seats, Chaise Right, and Chaise Left units capping the end of a layout. Seam direction is altered from the standard 'Rolled Front' for a consistent pattern with adjacent seats. This enables striped and patterned fabrics to line up across units. Please refer to the sample layouts on this page as a reference for each 'Rolled Side' unit. Selection of rolled side units will be reviewed and suggested by Stylex per customer layout.



SPECIFICATION GUIDE: PRIVACY SCREENS

11

PRIVACY SCREENS		
YM061 25" Privacy Screen		
YM062 34" Privacy Screen		
YM063 43" Privacy Screen		

PRODUCT INFORMATION

Privacy Screens

Yoom Privacy Screens are field installed and can be installed on seats, backs and arms. They can be used to provide privacy and definition to the space or can be directly used as a back with throw pillows in lieu of the traditional Yoom Backs or Back to Backs. Three different privacy screen widths have been created to keep pace with the specifiers creativity.

Yoom

SPECIFICATION GUIDE: DIMENSIONS

DIMENSIONS - YOOM	MODULAR (B	MODULAR (BOXED & ROLLED)							
Seats A. Height B. Depth C. Width	Single A. 15" B. 26.75" C. 35.5"	Single Full A. 15" B. 35.5" C. 35.5"	Narrow A. 15" B. 26.75" C. 26.75"	Qtr Round 36 A. 15" B. 35.5" C. 35.5"	Qtr Round 40 A. 15" B. 39.875" C. 39.875"	Qtr Round 44 A. 15" B. 44.25" C. 44.25"			
	Double A. 15" B. 26.75" C.71"	Double Full A. 15" B. 35.5" C. 71"	Chaise Right A. 15" B. 35.5/26.75" C. 71"	Chaise Left A. 15" B. 35.5/26.75" C.71"	Half Round 62 A. 15" B. 31.125" C.62.25"	Half Round 71 A. 15" B. 35.5" C.71"			
Backs A. Height B. Depth C. Width D. Depth of Back (Corner)	Single A. 27.25" B. 9.875" C. 35.5"	Single High A. 35.25" B. 9.875" C. 35.5"	Single Thick A. 27.25" B. 18.625" C. 35.5"	Narrow A. 27.25" B. 9.875" C. 26.75"	Narrow High A. 35.25" B. 9.875" C. 26.75"				
	Back to Back A. 27.25" B. 11" C. 35.5"	Back to Back High A. 35.25" B. 11" C. 35.5"	Back to Back Thick A. 27.25" B. 19.75" C. 35.5"	Narrow Back to Back A. 27.25" B. 11" C. 26.75"	Narrow Back to Back High A. 35.25" B. 11" C. 26.75"				
	Double A. 27.25" B. 9.875" C. 71"	Double High A. 35.25" B. 9.875" C. 71"	Corner A. 27.25" B. 35.5" C. 35.5" D. 9.875"						
Arms A. Height B. Depth C. Width	Single Low A. 23.25" B. 35.5" C. 9.875"	Single High A. 27.25" B. 35.5" C. 9.875"	Single Low Wide A. 22.25" B. 35.5" C. 18.625"						
Privacy Screens & Tables A. Height B. Depth C. Width	25" A. 45" B. 1.625" C. 26.75"	34" A. 45" B. 1.625" C. 35.5"	43" A. 45" B. 1.625" C. 44.25"	Small Table A. 11.5" B. 17" C. 35"	Large Table A. 11.5" B. 35" C. 35"				

DIMENSIONS - YOOM	PRE-CONFIGURED (BOXED & ROLLED)								
Armless Chair A. Seat Height B. Seat Depth C. Back Height D. Overall Height E. Overall Depth F. Overall Width	Single A. 15" B. 26.75" C. 12.25" D. 27.25" E. 35.5" F. 35.5"	Single Full A. 15" B. 26.75" C. 12.25" D. 27.25" E. 44.25" F. 35.5"			Double A. 15" B. 26.75" C. 12.25" D. 27.25" E. 35.5" F. 71"	Double Full A. 15" B. 26.75" C. 12.25" D. 27.25" E. 44.25" F. 71"			
Arm Low A. Arm Height B. Arm Depth C. Arm Width D. Overall Width Arms	Single A. 23.25" B. 35.5" C. 9.875" D. 53"	Single Full A. 23.25" B. 35.5" C. 9.875" D. 53"	Single L/R Arm A. 23.25" B. 35.5" C. 9.875" D. 44.25"	Single Full L/R Arm A. 23.25" B. 35.5" C. 9.875" D. 44.25"	Double A. 23.25" B. 35.5" C. 9.875" D. 88.5"	Double Full A. 23.25" B. 35.5" C. 9.875" D. 88.5"			
Arm High A. Arm Height B. Arm Depth C. Arm Width D. Overall Width Arms	Single A. 27.25" B. 35.5" C. 9.875" D. 53"	Single Full A. 27.25" B. 35.5" C. 9.875" D. 53"	Single L/R Arm A. 27.25" B. 35.5" C. 9.875" D. 44.25"	Single Full L/R Arm A. 27.25" B. 35.5" C. 9.875" D. 44.25"	Double A. 27.25" B. 35.5" C. 9.875" D. 88.5"	Double Full A. 27.25" B. 35.5" C. 9.875" D. 88.5"			
Corner & Narrow Chair A. Seat Height B. Seat Depth C. Back Height D. Overall Height E. Overall Depth F. Overall Width	Corner A. 15" B. 26.75" C. 12.25" D. 27.25" E. 35.5" F. 35.5"	Narrow Chair A. 15" B. 26.75" C. 12.25" D. 27.25" E. 35.5" F. 26.75"							
Chaise A. Seat Height B. Seat Depth C. Back Height D. Overall Height E. Overall Depth F. Overall Width G. Back Width	Chaise Left or Right A. 15" B. 26.75" C. 12.25" D. 27.25" E. 35.5" F. 71" G. 35.5"								



SPECIFICATION GUIDE: IDEA STARTERS

IDEA STARTERS			
Idea Starter 1	Idea Starter 2	Idea Starter 3	Idea Starter 4
Idea Starter 5	Idea Starter 6	Idea Starter 7	Idea Starter 8
Idea Starter 9	Idea Starter 10	Idea Starter 11	Idea Starter 12

ORDERING GUIDE

Idea Starters Online and in CET

At Stylex, we have a constant eye towards making our products easy to specify. Our Design Application team is working on layouts every day, so we have built a library online of the most requested layouts, with all the accompanying information, files, and pricing. We believe these will make our products easier to specify, and in turn help kick start your project. You can also find these in CET, please check out our 'Idea Starters' tab on for the easiest way to drag-and-drop right into your layout. Visit **Stylexdesign.com/idea-starters** to get started.

MODEL CODE BREAKDOWN - SEATING

Sample Model Code: YM911PGGC14SSCOM

2. Style 1. Series

YM

Series YM2 YOOM

Style

9

3 TABLE

SOFT ROLLED SIDE

SOFT ROLLED FRONT

ROLLED SIDE

SOFT BOXED

ROLLED FRONT

BOXED

3. Unit

Modular Units

01 SMALL TABLE LARGE TABLE

SINGLE SEAT 11 SINGLE FULL SEAT 12 **NARROW SEAT**

DOUBLE SEAT 14 **DOUBLE FULL SEAT** 15

16 **CHAISE RIGHT**

CHAISE LEFT 17 SINGLE BACK

SINGLE BACK HIGH

33 **NARROW BACK** 34

DOUBLE BACK 35 DOUBLE BACK HIGH

36 BACK TO BACK THICK

37 **CORNER BACK**

38 NARROW BACK HIGH

39 **BACK TO BACK**

BACK TO BACK HIGH 40

41 NARROW **BACK TO BACK**

32

NARROW 42 BACK TO BACK HIGH

SINGLE BACK THICK

51 SINGLE LOW ARM

SINGLE LOW WIDE ARM 52

25" PRIVACY SCREEN

34" PRIVACY SCREEN

43" PRIVACY SCREEN **QUARTER ROUND 36** 71

QUARTER ROUND 40

QUARTER ROUND 44 73

HALF ROUND 62 HALF ROUND 71

Pre-Configured Units

113100 SINGLE CHAIR ARMLESS 113131P SINGLE CHAIR WITH HIGH ARMS

113131R SINGLE CHAIR WITH RIGHT HIGH ARM SINGLE CHAIR WITH LEFT HIGH ARM 113131L SINGLE CHAIR WITH LOW ARMS 113151P

113151R SINGLE CHAIR WITH RIGHT LOW ARM 113151L SINGLE CHAIR WITH LEFT LOW ARM

123100 SINGLE FULL CHAIR ARMLESS 123131P SINGLE FULL CHAIR WITH HIGH ARMS

SINGLE FULL CHAIR WITH RIGHT HIGH ARM 123131R 123131L SINGLE FULL CHAIR WITH LEFT HIGH ARM

123151P SINGLE FULL CHAIR WITH LOW ARMS 123151R SINGLE FULL CHAIR WITH RIGHT LOW ARM

SINGLE FULL CHAIR WITH LEFT LOW ARM

143400 **DOUBLE CHAIR ARMLESS** 143431P DOUBLE CHAIR WITH HIGH ARMS

123151L

1333

143451P DOUBLE CHAIR WITH LOW ARMS

153400 DOUBLE FULL CHAIR ARMLESS DOUBLE FULL CHAIR WITH HIGH ARMS 153431P DOUBLE FULL CHAIR WITH LOW ARMS

153451P 1631 CHAISE RIGHT WITH BACK

1731 CHAISE LEFT WITH BACK 1337 **CORNER CHAIR**

NARROW CHAIR

PG

Leg Options

4. Leg Option

G

5. Ganging

Ganging

Glides PLASTIC GLIDE FELT GLIDE

RG RUBBER GLIDE

Casters

PG

FG

CS SOFT WHEEL

Leg

L1 **ROUND LEG**

Note: Legs increase seating height by 2".

C14

Cord Length

6. Power Options

NONE **GANGING**

IN-SEAT 10' POWER CORD

IN-SEAT 12' HARDWIRE

IN-TABLE 10' POWER CORD **IN-TABLE 12' HARDWIRE**

In-Seat Power Position

and Connection Type

POSITION 1

2 **POSITION 2**

POSITION 3

POSITION 4

POSITION 5

POSITION 6

POSITION 7

POSITION 8

In-Seat Power Port Color Standard Powder Coat

See page 5 for standard powder coat offerings.

In-Table Power Position

POSITION 1

POSITION 2

POSITION 3

In-Table Power Port Color

POSITION 4

BLACK

WHITE

GRAY

7. Seam Option

Seam Options

SP

SINGLE SEAM ON ALL **EDGES**

ON ALL EDGES

PINCH SEAM ON TOP В GRADE B **EDGES**

С STANDARD WELT CORD

GRADE C

Textile Grades

COM CUSTOMER'S OWN MATERIAL

8. Textile

D GRADE D

GRADE A

GRADE E

GRADE F

GRADE G G

GRADE H

GRADE I

GRADE J

GRADE K

M GRADE M

GRADE L

Leather Grades

COL CUSTOMER'S OWN LEATHER

GRADE W

Χ GRADE X

GRADE Y

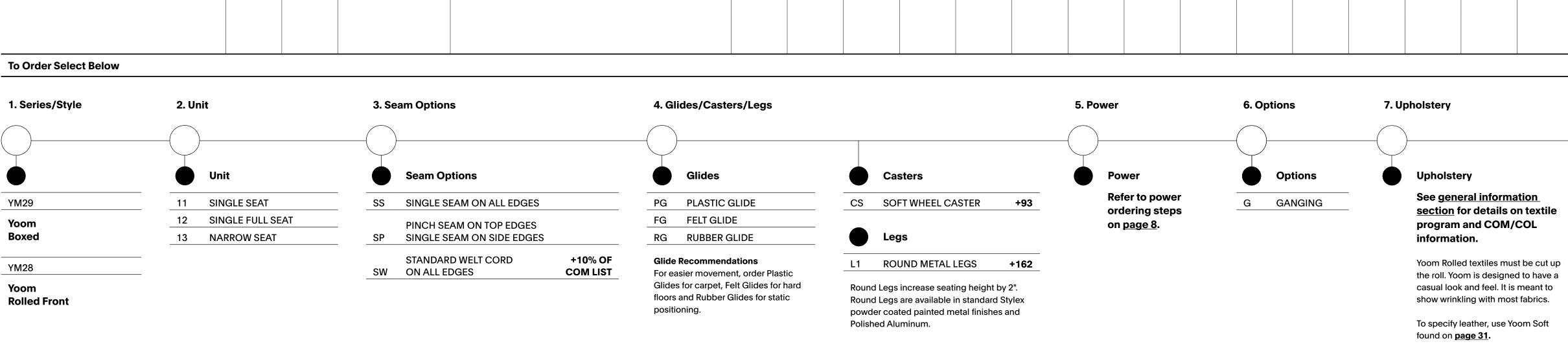
E1 **GRADE E1** E2 **GRADE E2**

Yoom Soft units.

Note: Leather only available on



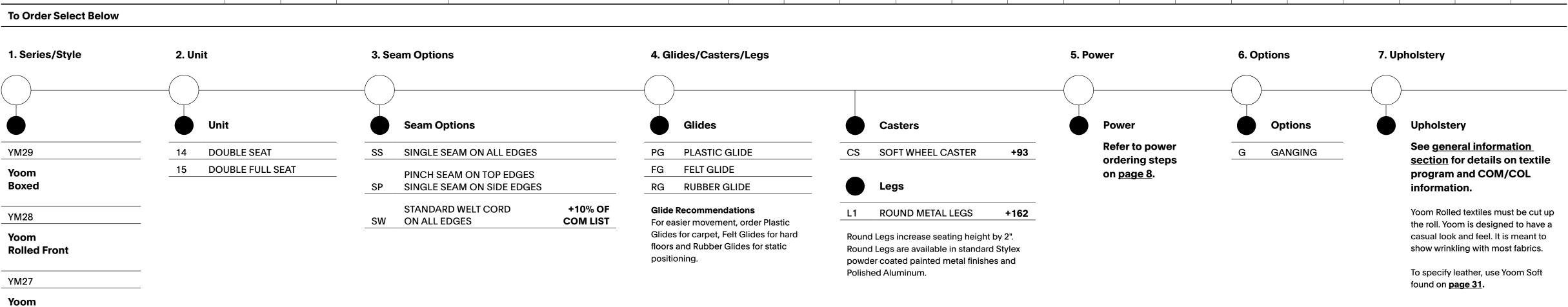
							СОМ														
TITLE			SERIES	STYLE	UNIT	DIMENSIONS	YDG	СОМ	А	В	С	D	Е	F	G	Н	1	J	К	L	M
Single Seat		Boxed	YM2	9	11	35.5W x 26.75D x 15H	2.5	1,637	1,842	1,952	2,061	2,170	2,284	2,403	2,527	2,670	2,858	3,079	3,300	3,520	3,743
		Rolled Front	YM2	8	11	35.5W x 26.75D x 15H	2.5	1,637	1,831	1,942	2,045	2,149	2,256	2,373	2,489	2,625	2,804	3,017	3,230	3,437	3,650
Single Full Seat		Boxed	YM2	9	12	35.5W x 35.5D x 15H	3.3	1,949	2,215	2,361	2,502	2,647	2,790	2,949	3,110	3,297	3,540	3,829	4,119	4,406	4,695
	*	Rolled Front	YM2	8	12	35.5W x 35.5D x 15H	3.3	1,949	2,215	2,361	2,502	2,647	2,790	2,949	3,110	3,297	3,540	3,829	4,119	4,406	4,695
Narrow Seat		Boxed	YM2	9	13	26.75W x 26.75D x 15H	1.7	1,326	1,461	1,532	1,603	1,676	1,748	1,827	1,905	2,000	2,122	2,266	2,412	2,554	2,699
		Rolled Front	YM2	8	13	26.75W x 26.75D x 15H	2	1,326	1,487	1,572	1,657	1,742	1,830	1,927	2,022	2,133	2,281	2,453	2,627	2,800	2,974





Texti	le l	Jpho	Istery	Grades
-------	------	------	--------	--------

						СОМ														
TITLE		SERIES	STYLE	UNIT	DIMENSIONS	YDG	СОМ	А	В	С	D	E	F	G	Н	I	J	K	L	М
Double Seat	Boxed	YM2	9	14	71W x 26.75D x 15H	4.4	2,728	3,084	3,277	3,465	3,659	3,851	4,063	4,276	4,525	4,851	5,237	5,621	6,003	6,393
	Rolled Front	YM2	8	14	71W x 26.75D x 15H	4.3	2,728	3,076	3,267	3,448	3,635	3,823	4,030	4,239	4,479	4,796	5,174	5,552	5,921	6,298
	Rolled Side	YM2	7	14	71W x 26.75D x 15H	5.5	2,728	3,174	3,414	3,649	3,892	4,133	4,397	4,661	4,976	5,381	5,865	6,348	6,822	7,307
Double Full Seat	Boxed	YM2	9	15	71W x 35.5D x 15H	5.5	3,351	3,798	4,038	4,273	4,516	4,758	5,022	5,287	5,599	6,003	6,488	6,971	7,445	7,930
	Rolled Front	YM2	8	15	71W x 35.5D x 15H	4.3	3,351	3,699	3,890	4,070	4,259	4,448	4,654	4,862	5,103	5,420	5,797	6,176	6,546	6,923
	Rolled Side	YM2	7	15	71W x 35.5D x 15H	5.5	3,351	3,798	4,038	4,273	4,516	4,758	5,022	5,287	5,599	6,003	6,488	6,971	7,445	7,930



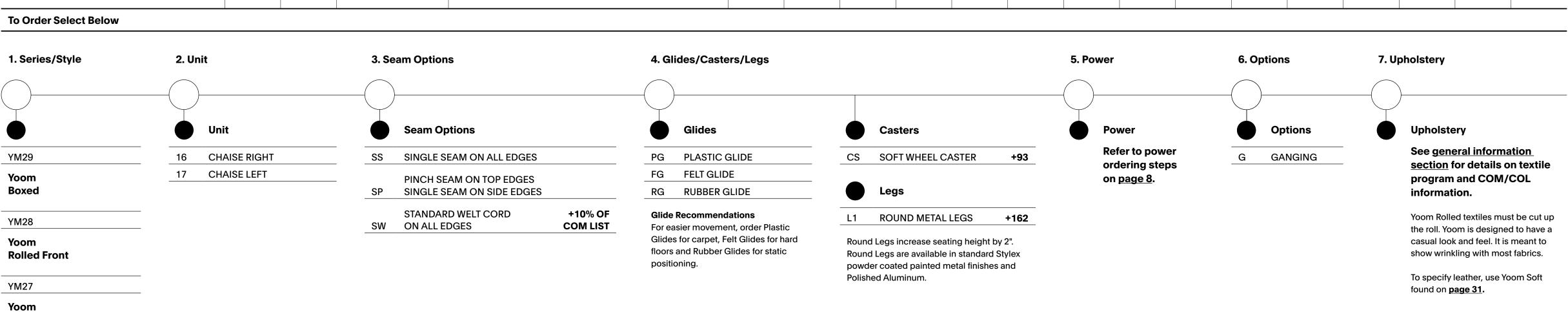
Rolled Side

See <u>page 9</u> for more information on rolled side specification.



	Textile Upholstery Grades
--	---------------------------

						COM														
TITLE		SERIES	STYLE	UNIT	DIMENSIONS	YDG	СОМ	А	В	С	D	E	F	G	Н	I	J	К	L	M
Chaise Right	Boxed	YM2	9	16	71W x 35.5/26.75D x 15H	5.2	3,351	3,771	3,998	4,217	4,446	4,673	4,920	5,172	5,464	5,847	6,298	6,754	7,200	7,655
	Rolled Front	YM2	8	16	71W x 35.5/26.75D x 15H	5	3,351	3,761	3,983	4,198	4,421	4,644	4,888	5,131	5,419	5,793	6,237	6,681	7,119	7,563
	Rolled Side	YM2	7	16	71W x 35.5/26.75D x 15H	5.5	3,351	3,798	4,038	4,273	4,516	4,758	5,022	5,287	5,599	6,003	6,488	6,971	7,445	7,930
Chaise Left	Boxed	YM2	9	17	71W x 35.5/26.75D x 15H	5.2	3,351	3,771	3,998	4,217	4,446	4,673	4,920	5,172	5,464	5,847	6,298	6,754	7,200	7,655
	Rolled Front	YM2	8	17	71W x 35.5/26.75D x 15H	5	3,351	3,761	3,983	4,198	4,421	4,644	4,888	5,131	5,419	5,793	6,237	6,681	7,119	7,563
	Rolled Side	YM2	7	17	71W x 35.5/26.75D x 15H	5.5	3,351	3,798	4,038	4,273	4,516	4,758	5,022	5,287	5,599	6,003	6,488	6,971	7,445	7,930



Rolled Side


See <u>page 9</u> for more information on rolled side specification.



						СОМ														
TITLE		SERIES	STYLE	UNIT	DIMENSIONS	YDG	СОМ	А	В	С	D	E	F	G	Н	I	J	К	L	M
Quarter Round 36	Boxed	YM2	9	71	35.5W x 35.5D x 15H	2.2	2,047	2,200	2,286	2,371	2,457	2,543	2,637	2,729	2,840	2,973	3,128	3,292	3,451	3,604
	Rolled Front	YM2	8	71	35.5W x 35.5D x 15H	2.2	2,047	2,200	2,286	2,371	2,457	2,543	2,637	2,729	2,840	2,973	3,128	3,292	3,451	3,604
Quarter Round 40	Boxed	YM2	9	72	39.875W x 39.875D x 15H	3.3	2,176	2,406	2,535	2,662	2,791	2,920	3,061	3,199	3,365	3,564	3,797	4,043	4,281	4,511
	Rolled Front	YM2	8	72	39.875W x 39.875D x 15H	3.3	2,176	2,406	2,535	2,662	2,791	2,920	3,061	3,199	3,365	3,564	3,797	4,043	4,281	4,511
Quarter Round 44	Boxed	YM2	9	73	44.25W x 44.25D x 15H	3.3	2,426	2,656	2,785	2,912	3,041	3,170	3,311	3,449	3,615	3,814	4,047	4,293	4,531	4,761
	Rolled Front	YM2	8	73	44.25W x 44.25D x 15H	3.3	2,426	2,656	2,785	2,912	3,041	3,170	3,311	3,449	3,615	3,814	4,047	4,293	4,531	4,761

To Order Select Below

Vertical seam is included in boxed and rolled front units.



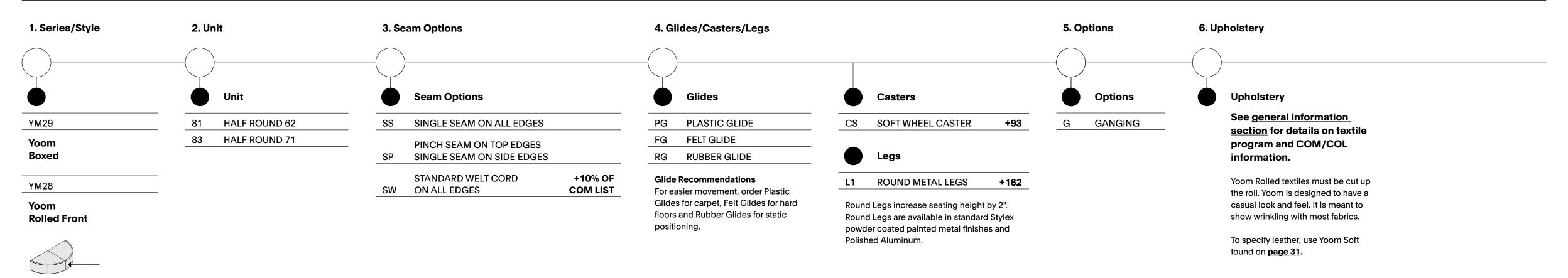


Textile Upholstery Grades

						СОМ														
TITLE		SERIES	STYLE	UNIT	DIMENSIONS	YDG	СОМ	А	В	С	D	E	F	G	Н	I	J	K	L	M
Half Round 62	Boxed	YM2	9	81	62.25W x 31.125D x 15H	3.3	2,867	3,097	3,226	3,353	3,482	3,611	3,752	3,890	4,056	4,255	4,488	4,734	4,972	5,202
	Rolled Front	YM2	8	81	62.25W x 31.125D x 15H	3.3	2,867	3,097	3,226	3,353	3,482	3,611	3,752	3,890	4,056	4,255	4,488	4,734	4,972	5,202
Half Round 71	Boxed	YM2	9	82	71W x 35.5D x 15H	4.4	3,519	3,825	3,997	4,167	4,338	4,511	4,699	4,882	5,104	5,370	5,681	6,009	6,326	6,633
	Rolled Front	YM2	8	82	71W x 35.5D x 15H	4.4	3,519	3,825	3,997	4,167	4,338	4,511	4,699	4,882	5,104	5,370	5,681	6,009	6,326	6,633

To Order Select Below

Vertical seams are included in boxed and rolled front units.



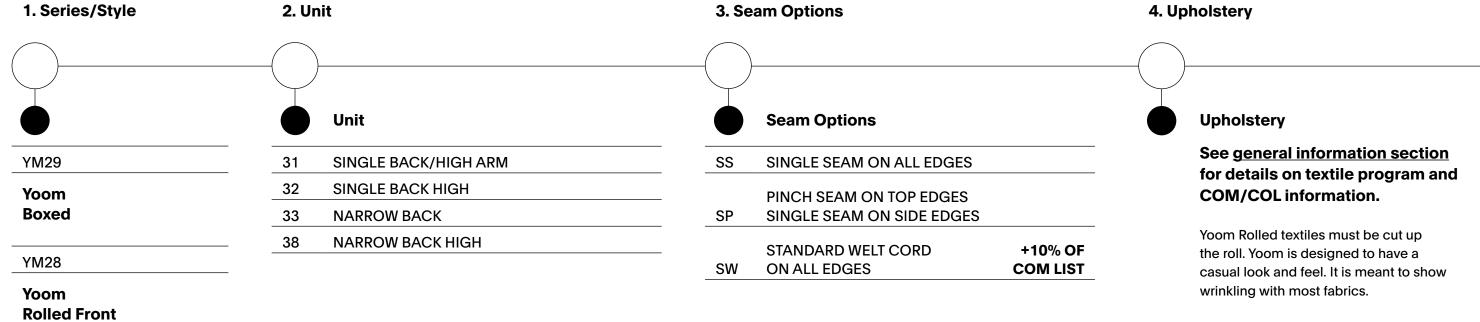


MODULAR: BACKS

Textile Upholstery Grades

						СОМ														
TITLE		SERIES	STYLE	UNIT	DIMENSIONS	YDG	СОМ	А	В	С	D	E	F	G	Н	I	J	K	L	M
Single Back/ High Arm	Boxed	YM2	9	31	35.5W x 9.875D x 27.25H	2.2	935	1,114	1,208	1,304	1,400	1,498	1,604	1,710	1,832	1,995	2,188	2,383	2,572	2,767
	Rolled Front	YM2	8	31	35.5W x 9.875D x 27.25H	2.1	935	1,106	1,196	1,284	1,377	1,468	1,571	1,669	1,789	1,944	2,126	2,312	2,493	2,673
Single Back High	Boxed	YM2	9	32	35.5W x 9.875D x 35.25H	2.5	1,013	1,207	1,317	1,419	1,525	1,633	1,749	1,868	2,003	2,181	2,392	2,606	2,814	3,026
	Rolled Front	YM2	8	32	35.5W x 9.875D x 35.25H	2.3	1,013	1,202	1,302	1,400	1,502	1,604	1,713	1,827	1,957	2,126	2,332	2,532	2,733	2,936
Narrow Back	Boxed	YM2	9	33	26.75W x 9.875D x 27.25H	1.7	858	989	1,064	1,134	1,205	1,280	1,358	1,439	1,532	1,655	1,798	1,944	2,088	2,231
	Rolled Front	YM2	8	33	26.75W x 9.875D x 27.25H	2.1	858	1,028	1,117	1,206	1,300	1,390	1,492	1,592	1,711	1,868	2,049	2,234	2,415	2,596
Narrow Back High	Boxed	YM2	9	38	26.75W x 9.875D x 27.25H	1.8	1,013	1,154	1,232	1,308	1,385	1,463	1,548	1,634	1,734	1,862	2,018	2,170	2,323	2,477
	Rolled Front	YM2	8	38	26.75W x 9.875D x 27.25H	1.8	1,013	1,154	1,232	1,308	1,385	1,463	1,548	1,634	1,734	1,862	2,018	2,170	2,323	2,477

To Order Select Below



4. Upholstery

To specify leather, use Yoom Soft found on page 31.

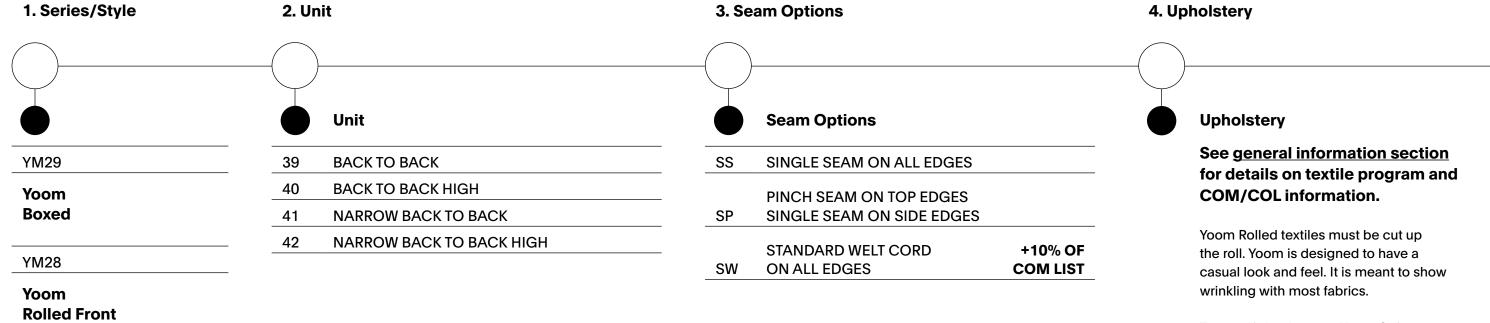


MODULAR: BACKS

Textile Upholstery Grades

						СОМ														
TITLE		SERIES	STYLE	UNIT	DIMENSIONS	YDG	СОМ	А	В	С	D	E	F	G	Н	I	J	K	L	М
Back to Back	Boxed	YM2	9	39	35.5W x 11D x 27.25H	2.1	1,091	1,259	1,353	1,441	1,533	1,624	1,725	1,827	1,945	2,099	2,284	2,466	2,647	2,832
	Rolled Front	YM2	8	39	35.5W x 11D x 27.25H	2.1	1,091	1,259	1,353	1,441	1,533	1,624	1,725	1,827	1,945	2,099	2,284	2,466	2,647	2,832
Back to Back High	Boxed	YM2	9	40	35.5W x 11D x 35.25H	2.2	1,248	1,425	1,522	1,616	1,712	1,809	1,916	2,022	2,146	2,309	2,502	2,695	2,885	3,078
	Rolled Front	YM2	8	40	35.5W x 11D x 35.25H	2.2	1,248	1,425	1,522	1,616	1,712	1,809	1,916	2,022	2,146	2,309	2,502	2,695	2,885	3,078
Narrow Back to Back	Boxed	YM2	9	41	26.75W x 11D x 27.25H	1.6	1,091	1,218	1,283	1,350	1,416	1,486	1,559	1,634	1,720	1,832	1,970	2,104	2,239	2,374
	Rolled Front	YM2	8	41	26.75W x 11D x 27.25H	1.6	1,091	1,218	1,283	1,350	1,416	1,486	1,559	1,634	1,720	1,832	1,970	2,104	2,239	2,374
Narrow Back to Back High	Boxed	YM2	9	42	26.75W x 11D x 35.25H	1.6	1,248	1,372	1,440	1,505	1,572	1,639	1,715	1,789	1,876	1,990	2,125	2,261	2,394	2,530
	Rolled Front	YM2	8	42	26.75W x 11D x 35.25H	1.8	1,248	1,389	1,467	1,543	1,618	1,697	1,782	1,869	1,967	2,097	2,253	2,404	2,556	2,712

To Order Select Below



To specify leather, use Yoom Soft found on page 31.

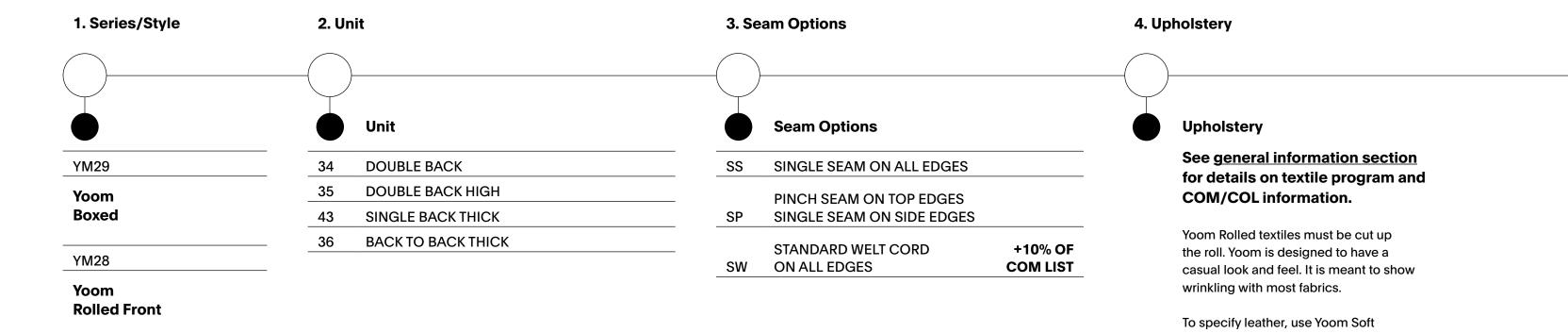


MODULAR: BACKS

Textile Upholstery Grades

						СОМ														
TITLE		SERIES	STYLE	UNIT	DIMENSIONS	YDG	СОМ	А	В	С	D	E	F	G	Н	I	J	K	L	М
Double Back	Boxed	YM2	9	34	71W x 9.875D x 27.25H	4.4	1,715	2,071	2,265	2,451	2,645	2,839	3,050	3,262	3,512	3,837	4,224	4,609	4,989	5,376
	Rolled Front	YM2	8	34	71W x 9.875D x 27.25H	4.1	1,715	2,046	2,224	2,398	2,576	2,753	2,949	3,148	3,377	3,678	4,035	4,393	4,744	5,102
Double Back High	Boxed	YM2	9	35	35.5W x 9.875D x 35.25H	4.8	1,949	2,333	2,538	2,741	2,948	3,156	3,385	3,611	3,879	4,230	4,646	5,061	5,471	5,886
	Rolled Front	YM2	8	35	35.5W x 9.875D x 35.25H	4.7	1,949	2,320	2,527	2,724	2,926	3,127	3,350	3,574	3,837	4,176	4,581	4,988	5,387	5,794
Single Back Thick	Boxed	YM2	9	43	35.5W x 18.625D x 27.25H	3.3	1,487	1,717	1,846	1,973	2,102	2,231	2,372	2,510	2,676	2,875	3,108	3,354	3,592	3,822
	Rolled Front	YM2	8	43	35.5W x 18.625D x 27.25H	3.3	1,487	1,717	1,846	1,973	2,102	2,231	2,372	2,510	2,676	2,875	3,108	3,354	3,592	3,822
Back to Back Thick	Boxed	YM2	9	36	35.5W x 19.75D x 27.25H	3.3	1,248	1,515	1,660	1,799	1,945	2,090	2,247	2,408	2,595	2,839	3,127	3,416	3,704	3,995
	Rolled Front	YM2	8	36	35.5W x 19.75D x 27.25H	3.2	1,248	1,505	1,644	1,780	1,922	2,062	2,215	2,370	2,551	2,786	3,065	3,347	3,623	3,902

To Order Select Below



found on <u>page 31</u>.

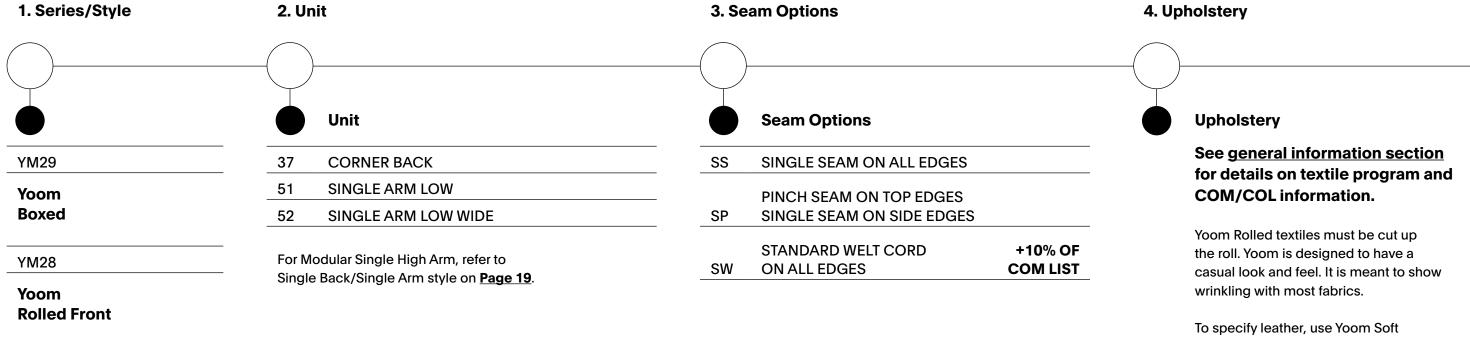


MODULAR: CORNER BACK & ARMS

Textile Upholstery Grades

						СОМ														
TITLE		SERIES	STYLE	UNIT	DIMENSIONS	YDG	СОМ	Α	В	С	D	E	F	G	Н	I	J	К	L	M
Corner Back	Boxed	YM2	9	37	35.5W x 35.5D x 27.25H	3.5	1,403	1,687	1,844	1,993	2,148	2,303	2,473	2,643	2,841	3,100	3,409	3,720	4,023	4,332
	Rolled Front	YM2	8	37	35.5W x 35.5D x 27.25H	3.3	1,403	1,681	1,829	1,973	2,124	2,274	2,437	2,604	2,797	3,048	3,347	3,646	3,943	4,242
Single Arm Low	Boxed	YM2	9	51	35.5W x 9.875D x 23.25H	1.9	780	932	1,013	1,092	1,175	1,256	1,347	1,439	1,544	1,682	1,846	2,010	2,170	2,336
	Rolled Front	YM2	8	51	35.5W x 9.875D x 23.25H	1.9	780	932	1,013	1,092	1,175	1,256	1,347	1,439	1,544	1,682	1,846	2,010	2,170	2,336
Single Arm Low Wide	Boxed	YM2	9	52	35.5W x 18.625D x 22.25H	2.2	1,435	1,588	1,674	1,759	1,845	1,931	2,025	2,117	2,228	2,361	2,516	2,680	2,839	2,992
	Rolled Front	YM2	8	52	35.5W x 18.625D x 22.25H	2.2	1,435	1,588	1,674	1,759	1,845	1,931	2,025	2,117	2,228	2,361	2,516	2,680	2,839	2,992

To Order Select Below




found on page 31.



PRE-CONFIGURED: SINGLE CHAIR

Textile	Upholstery	Grades
----------------	-------------------	--------

						СОМ														
TITLE		SERIES	STYLE	UNIT	DIMENSIONS	YDG	СОМ	А	В	С	D	E	F	G	Н	ı	J	К	L	M
Single Chair Armless	Boxed	YM2	9	113100	35.5W x 35.5D x 27.25H	4.5	2,572	2,956	3,160	3,365	3,570	3,782	4,007	4,237	4,502	4,853	5,267	5,683	6,092	6,510
	Rolled Front	YM2	8	113100	35.5W x 35.5D x 27.25H	4.4	2,572	2,937	3,138	3,329	3,526	3,724	3,944	4,158	4,414	4,748	5,143	5,542	5,930	6,323
Single Chair High Both Arms	Boxed	YM2	9	113131P	53W x 35.5D x 27.25H	8.8	4,442	5,184	5,576	5,973	6,370	6,778	7,215	7,657	8,166	8,843	9,643	10,449	11,236	12,044
	Rolled Front	YM2	8	113131P	53W x 35.5D x 27.25H	8.5	4,442	5,149	5,530	5,897	6,280	6,660	7,086	7,496	7,992	8,636	9,395	10,166	10,916	11,669
Single Chair High Left Arm	Boxed	YM2	9	113131L	44.25W x 35.5D x 27.25H	6.8	3,507	4,070	4,368	4,669	4,970	5,280	5,611	5,947	6,334	6,848	7,455	8,066	8,664	9,277
	Rolled Front	YM2	8	113131L	44.25W x 35.5D x 27.25H	6.4	3,507	4,043	4,334	4,613	4,903	5,192	5,515	5,827	6,203	6,692	7,269	7,854	8,423	8,996
Single Chair High Right Arm	Boxed	YM2	9	113131R	44.25W x 35.5D x 27.25H	6.8	3,507	4,070	4,368	4,669	4,970	5,280	5,611	5,947	6,334	6,848	7,455	8,066	8,664	9,277
	Rolled Front	YM2	8	113131R	44.25W x 35.5D x 27.25H	6.4	3,507	4,043	4,334	4,613	4,903	5,192	5,515	5,827	6,203	6,692	7,269	7,854	8,423	8,996

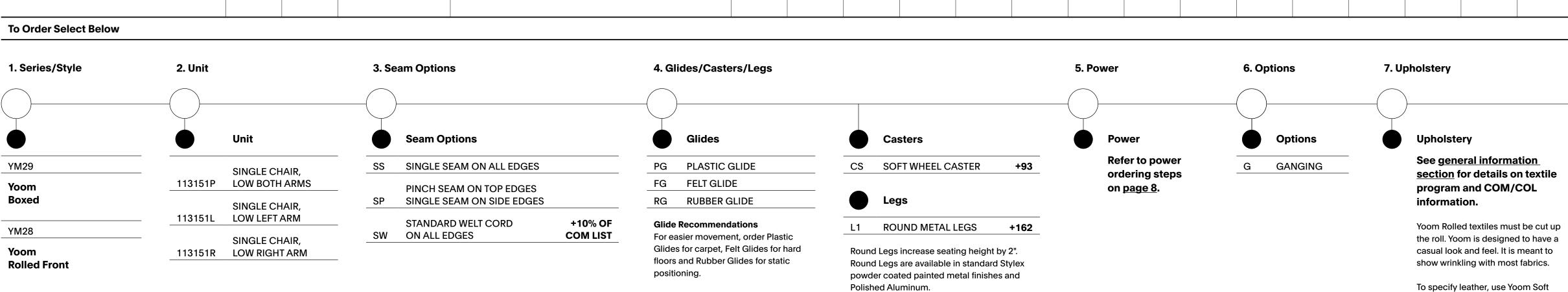




PRE-CONFIGURED: SINGLE CHAIR

Textile Upholstery Grade	le Upholstery Gra	des
--------------------------	-------------------	-----

						СОМ														
TITLE		SERIES	STYLE	UNIT	DIMENSIONS	YDG	СОМ	Α	В	С	D	E	F	G	Н	1	J	К	L	M
Single Chair Low Both Arms	Boxed	YM2	9	113151P	53W x 35.5D x 27.25H	8.3	4,132	4,820	5,186	5,549	5,920	6,294	6,701	7,115	7,590	8,217	8,959	9,703	10,432	11,182
	Rolled Front	YM2	8	113151P	53W x 35.5D x 27.25H	8	4,132	4,801	5,164	5,513	5,876	6,236	6,638	7,036	7,502	8,112	8,835	9,562	10,270	10,995
Single Chair Low Left Arm	Boxed	YM2	9	113151L	44.25W x 35.5D x 27.25H	6.4	3,352	3,888	4,173	4,457	4,745	5,038	5,354	5,676	6,046	6,535	7,113	7,693	8,262	8,846
	Rolled Front	YM2	8	113151L	44.25W x 35.5D x 27.25H	6.2	3,352	3,869	4,151	4,421	4,701	4,980	5,291	5,597	5,958	6,430	6,989	7,552	8,100	8,659
Single Chair Low Right Arm	Boxed	YM2	9	113151R	44.25W x 35.5D x 27.25H	6.4	3,352	3,888	4,173	4,457	4,745	5,038	5,354	5,676	6,046	6,535	7,113	7,693	8,262	8,846
	Rolled Front	YM2	8	113151R	44.25W x 35.5D x 27.25H	6.2	3,352	3,869	4,151	4,421	4,701	4,980	5,291	5,597	5,958	6,430	6,989	7,552	8,100	8,659




found on page 31.



PRE-CONFIGURED: SINGLE FULL CHAIR

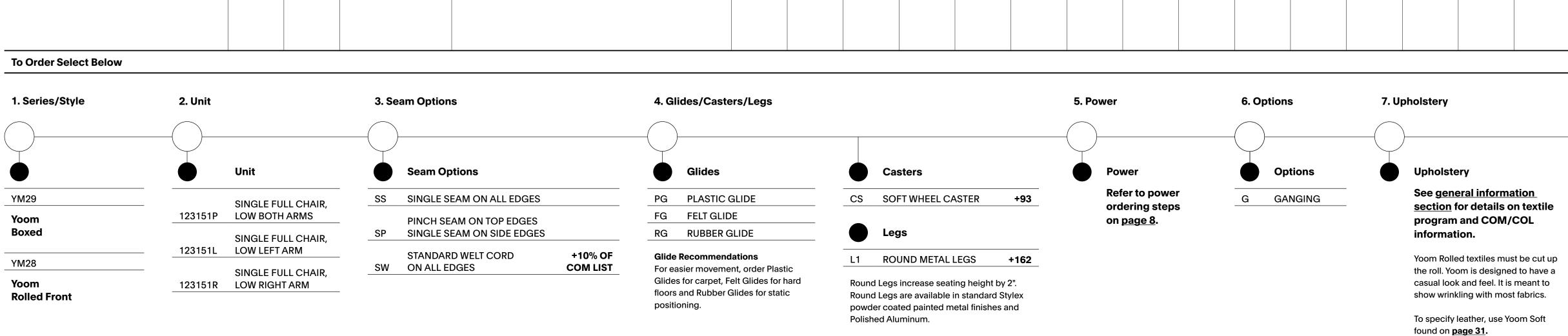
						СОМ														
TITLE		SERIES	STYLE	UNIT	DIMENSIONS	YDG	СОМ	А	В	С	D	E	F	G	Н	I	J	K	L	M
Single Full Chair Armless	Boxed	YM2	9	123100	35.5W x 44.25D x 27.25H	5.5	2,884	3,329	3,569	3,806	4,047	4,288	4,553	4,820	5,129	5,535	6,017	6,502	6,978	7,462
	Rolled Front	YM2	8	123100	35.5W x 44.25D x 27.25H	5.3	2,884	3,321	3,557	3,786	4,024	4,258	4,520	4,779	5,086	5,484	5,955	6,431	6,899	7,368
Single Full Chair High Both Arms	Boxed	YM2	9	123131P	53W x 44.25D x 27.25H	9.7	4,754	5,557	5,985	6,414	6,847	7,284	7,761	8,240	8,793	9,525	10,393	11,268	12,122	12,996
	Rolled Front	YM2	8	123131P	53W x 44.25D x 27.25H	9.4	4,754	5,533	5,949	6,354	6,778	7,194	7,662	8,117	8,664	9,372	10,207	11,055	11,885	12,714
Single Full Chair High Left Arm	Boxed	YM2	9	123131L	44.25W x 44.25D x 27.25H	7.6	3,819	4,443	4,777	5,110	5,447	5,786	6,157	6,530	6,961	7,530	8,205	8,885	9,550	10,229
	Rolled Front	YM2	8	123131L	44.25W x 44.25D x 27.25H	7.3	3,819	4,427	4,753	5,070	5,401	5,726	6,091	6,448	6,875	7,428	8,081	8,743	9,392	10,041
Single Full Chair High Right Arm	Boxed	YM2	9	123131R	44.25W x 44.25D x 27.25H	7.6	3,819	4,443	4,777	5,110	5,447	5,786	6,157	6,530	6,961	7,530	8,205	8,885	9,550	10,229
	Rolled Front	YM2	8	123131R	44.25W x 44.25D x 27.25H	7.3	3,819	4,427	4,753	5,070	5,401	5,726	6,091	6,448	6,875	7,428	8,081	8,743	9,392	10,041





PRE-CONFIGURED: SINGLE FULL CHAIR


						СОМ														
TITLE		SERIES	STYLE	UNIT	DIMENSIONS	YDG	СОМ	А	В	С	D	E	F	G	Н	I	J	K	L	M
Single Full Chair Low Both Arms	Boxed	YM2	9	123151P	53W x 44.25D x 27.25H	9.2	4,444	5,193	5,595	5,990	6,397	6,800	7,247	7,698	8,217	8,899	9,709	10,522	11,318	12,134
	Rolled Front	YM2	8	123151P	53W x 44.25D x 27.25H	8.8	4,444	5,185	5,583	5,970	6,374	6,770	7,214	7,657	8,174	8,848	9,647	10,451	11,239	12,040
Single Full Chair Low Left Arm	Boxed	YM2	9	123151L	44.25W x 44.25D x 27.25H	7.3	3,664	4,261	4,582	4,898	5,222	5,544	5,900	6,259	6,673	7,217	7,863	8,512	9,148	9,798
	Rolled Front	YM2	8	123151L	44.25W x 44.25D x 27.25H	7	3,664	4,253	4,570	4,878	5,199	5,514	5,867	6,218	6,630	7,166	7,801	8,441	9,069	9,704
Single Full Chair Low Right Arm	Boxed	YM2	9	123151R	44.25W x 44.25D x 27.25H	7.3	3,664	4,261	4,582	4,898	5,222	5,544	5,900	6,259	6,673	7,217	7,863	8,512	9,148	9,798
	Rolled Front	YM2	8	123151R	44.25W x 44.25D x 27.25H	7	3,664	4,253	4,570	4,878	5,199	5,514	5,867	6,218	6,630	7,166	7,801	8,441	9,069	9,704





PRE-CONFIGURED: DOUBLE CHAIR

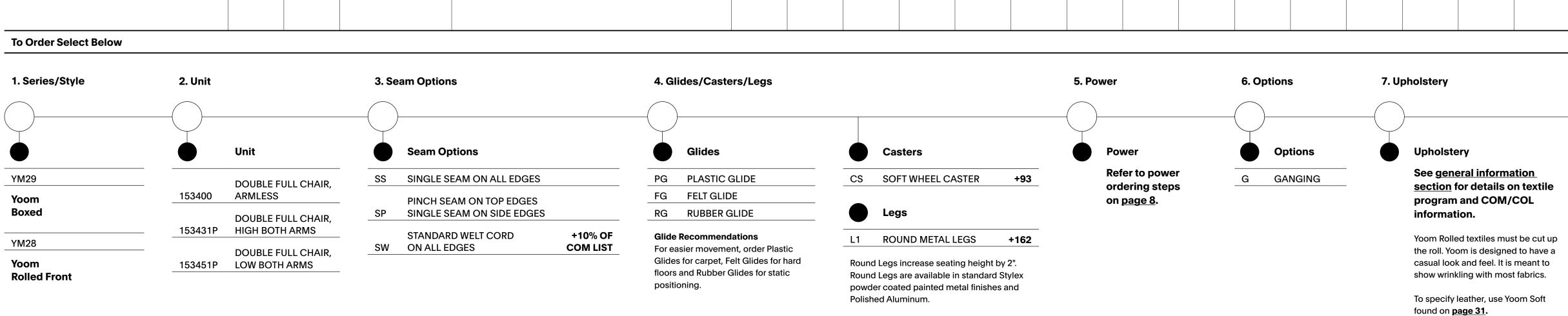
						СОМ														
TITLE		SERIES	STYLE	UNIT	DIMENSIONS	YDG	СОМ	А	В	С	D	E	F	G	Н	1	J	К	L	М
Double Chair Armless	Boxed	YM2	9	143400	71W x 35.5D x 27.25H	8.6	4,443	5,155	5,542	5,916	6,304	6,690	7,113	7,538	8,037	8,688	9,461	10,230	10,992	11,769
	Rolled Front	YM2	8	143400	71W x 35.5D x 27.25H	8.3	4,443	5,122	5,491	5,846	6,211	6,576	6,979	7,387	7,856	8,474	9,209	9,945	10,665	11,400
Double Chair High Both Arms	Boxed	YM2	9	143431P	88.5W x 35.5D x 27.25H	12.8	6,313	7,383	7,958	8,524	9,104	9,686	10,321	10,958	11,701	12,678	13,837	14,996	16,136	17,303
	Rolled Front	YM2	8	143431P	88.5W x 35.5D x 27.25H	12.3	6,313	7,334	7,883	8,414	8,965	9,512	10,121	10,725	11,434	12,362	13,461	14,569	15,651	16,746
Double Chair Low Both Arms	Boxed	YM2	9	143451P	88.5W x 35.5D x 27.25H	12.2	6,003	7,019	7,568	8,100	8,654	9,202	9,807	10,416	11,125	12,052	13,153	14,250	15,332	16,441
	Rolled Front	YM2	8	143451P	88.5W x 35.5D x 27.25H	11.9	6,003	6,986	7,517	8,030	8,561	9,088	9,673	10,265	10,944	11,838	12,901	13,965	15,005	16,072





PRE-CONFIGURED: DOUBLE FULL CHAIR

						СОМ														
TITLE		SERIES	STYLE	UNIT	DIMENSIONS	YDG	СОМ	А	В	С	D	E	F	G	Н	I	J	К	L	М
Double Full Chair Armless	Boxed	YM2	9	153400	71W x 44.25D x 27.25H	9.7	5,066	5,869	6,303	6,724	7,161	7,597	8,072	8,549	9,111	9,840	10,712	11,580	12,434	13,306
	Rolled Front	YM2	8	153400	71W x 44.25D x 27.25H	9.4	5,066	5,745	6,114	6,468	6,835	7,201	7,603	8,010	8,480	9,098	9,832	10,569	11,290	12,025
Double Full Chair High Both Arms	Boxed	YM2	9	153431P	90W x 44.25D x 27.25H	13.9	6,936	8,097	8,719	9,332	9,961	10,593	11,280	11,969	12,775	13,830	15,088	16,346	17,578	18,840
	Rolled Front	YM2	8	153431P	90W x 44.25D x 27.25H	13.5	6,936	7,957	8,506	9,036	9,589	10,137	10,745	11,348	12,058	12,986	14,084	15,193	16,276	17,371
Double Full Chair Low Both Arms	Boxed	YM2	9	153451P	90W x 44.25D x 27.25H	13.3	6,626	7,733	8,329	8,908	9,511	10,109	10,766	11,427	12,199	13,204	14,404	15,600	16,774	17,978
	Rolled Front	YM2	8	153451P	90W x 44.25D x 27.25H	13	6,626	7,609	8,140	8,652	9,185	9,713	10,297	10,888	11,568	12,462	13,524	14,589	15,630	16,697

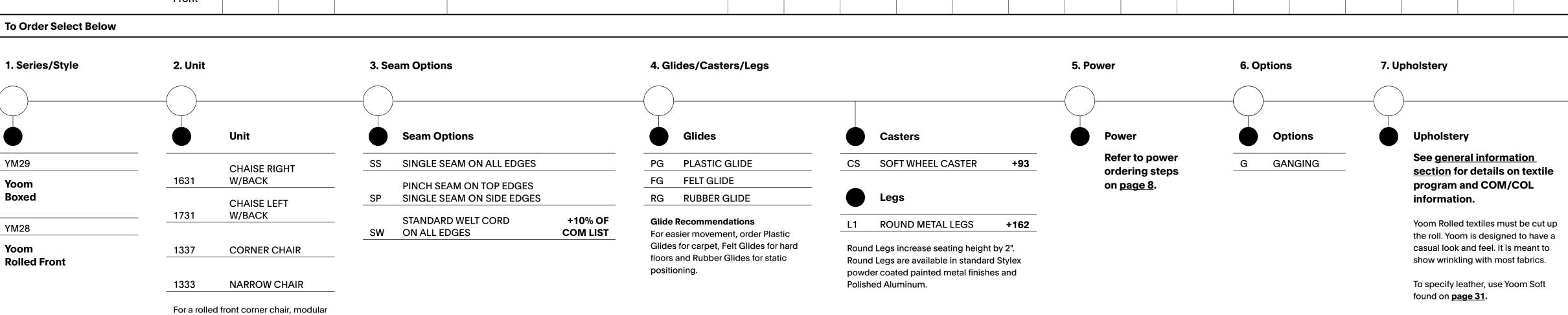




PRE-CONFIGURED: CHAISE, CORNER, & NARROW CHAIR

Textile Upholstery Grades

						1		•												
						СОМ														
TITLE		SERIES	STYLE	UNIT	DIMENSIONS	YDG	СОМ	Α	В	С	D	E	F	G	Н	I	J	K	L	M
Chaise Right w/Back	Boxed	YM2	9	1631	71W x 35.5D x 27.25H	7.4	4,286	4,885	5,206	5,521	5,846	6,171	6,524	6,882	7,296	7,842	8,486	9,137	9,772	10,422
	Rolled Front	YM2	8	1631	71W x 35.5D x 27.25H	7.2	4,286	4,867	5,179	5,482	5,798	6,112	6,459	6,800	7,208	7,737	8,363	8,993	9,612	10,236
Chaise Left w/Back	Boxed	YM2	9	1731	71W x 35.5D x 27.25H	7.4	4,286	4,885	5,206	5,521	5,846	6,171	6,524	6,882	7,296	7,842	8,486	9,137	9,772	10,422
	Rolled Front	YM2	8	1731	71W x 35.5D x 27.25H	7.2	4,286	4,867	5,179	5,482	5,798	6,112	6,459	6,800	7,208	7,737	8,363	8,993	9,612	10,236
Corner Chair	Boxed	YM2	9	1337	35.5W x 35.5D x 27.25H	5	2,729	3,148	3,376	3,596	3,824	4,051	4,300	4,548	4,841	5,222	5,675	6,132	6,577	7,031
Narrow Chair	Boxed	YM2	9	1333	26.75W x 35.5D x 27.25H	3.3	2,184	2,450	2,596	2,737	2,881	3,028	3,185	3,344	3,532	3,777	4,064	4,356	4,642	4,930
	Rolled Front	YM2	8	1333	26.75W x 35.5D x 27.25H	4	2,184	2,515	2,689	2,863	3,042	3,220	3,419	3,614	3,844	4,149	4,502	4,861	5,215	5,570



pieces <u>YM913</u> (boxed single narrow seat) and <u>YM837</u> (rolled front corner back) should be used together.

MODULAR: SEATS

									Textile l	Upholster	y Grades												Leathe	r Upholste	ery Grades	S	
							СОМ	COL				COL															
TITLE			SERIES	STYLE	UNIT	DIMENSIONS	YDG	SQFT	СОМ	А	В	С	D	E	F	G	Н	I	J	K	L	М	W	X	Υ	E1	E2
Single Seat		Boxed	YM2	6	11	35.5W x 26.75D x 15H	2.5	36	1,827	2,035	2,148	2,257	2,372	2,482	2,607	2,732	2,879	3,070	3,297	3,520	3,747	3,971	2,878	3,150	4,034	4,399	5,396
		Rolled Front	YM2	5	11	35.5W x 26.75D x 15H	2.5	40	1,827	2,025	2,135	2,240	2,348	2,455	2,576	2,695	2,833	3,014	3,230	3,449	3,661	3,877	3,060	3,380	4,414	4,847	6,017
Single Full Seat		Boxed	YM2	6	12	35.5W x 35.5D x 15H	3.3	44	2,305	2,576	2,723	2,864	3,013	3,161	3,322	3,485	3,674	3,923	4,218	4,515	4,805	5,100	3,579	3,912	4,984	5,431	6,640
	Ţ	Rolled Front	YM2	5	12	35.5W x 35.5D x 15H	3.3	48	2,305	2,576	2,723	2,864	3,013	3,161	3,322	3,485	3,674	3,923	4,218	4,515	4,805	5,100	3,775	4,158	5,393	5,906	7,300
Narrow Seat		Boxed	YM2	6	13	26.75W x 26.75D x 15H	1.7	29	1,508	1,645	1,717	1,790	1,863	1,938	2,019	2,099	2,195	2,318	2,466	2,616	2,760	2,908	2,364	2,591	3,306	3,608	4,420
		Rolled Front	YM2	5	13	26.75W x 26.75D x 15H	2	32	1,508	1,671	1,761	1,846	1,934	2,023	2,122	2,217	2,333	2,480	2,658	2,836	3,011	3,188	2,463	2,729	3,543	3,883	4,803

To Order Select Below 7. Upholstery 1. Series/Style 2. Unit 3. Seam Options 4. Glides/Casters/Legs 5. Power 6. Options **Power** Unit **Seam Options** Glides **Casters Options Upholstery** See general information Refer to power YM26 SS SINGLE SEAM ON ALL EDGES PG PLASTIC GLIDE CS SOFT WHEEL CASTER SINGLE SEAT +93 GANGING ordering steps section for details on textile 12 SINGLE FULL SEAT FG FELT GLIDE **Yoom Soft** PINCH SEAM ON TOP EDGES on <u>page 8</u>. program and COM/COL **Boxed** 13 NARROW SEAT SINGLE SEAM ON SIDE EDGES RG RUBBER GLIDE Legs information. STANDARD WELT CORD +10% OF Glide Recommendations L1 ROUND METAL LEGS +162 Yoom Rolled textiles must be cut up YM25 **COM LIST** SW ON ALL EDGES For easier movement, order Plastic the roll. Yoom is designed to have a Glides for carpet, Felt Glides for hard casual look and feel. It is meant to **Yoom Soft** Round Legs increase seating height by 2".

Round Legs are available in standard Stylex

powder coated painted metal finishes and

Polished Aluminum.

show wrinkling with most fabrics.

floors and Rubber Glides for static

positioning.

Rolled Front

MODULAR: SEATS

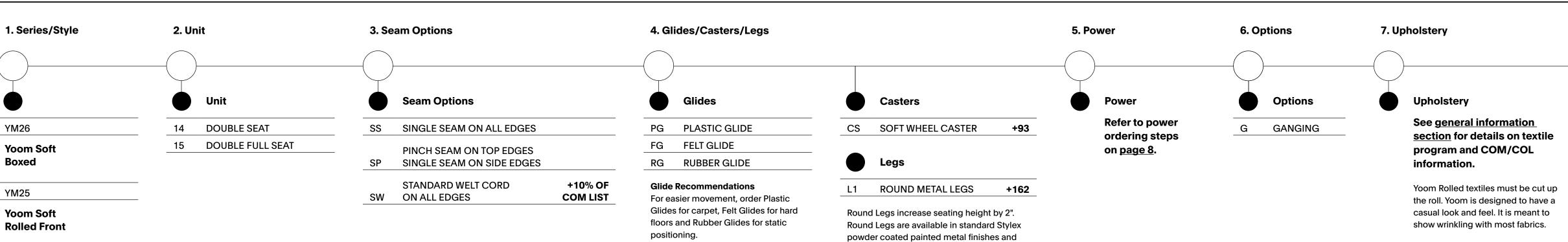
								Textile l	Jpholster	y Grades												Leathe	r Upholsto	ery Grade	S	
						СОМ	COL				COL															
TITLE		SERIES	STYLE	UNIT	DIMENSIONS	YDG	SQFT	СОМ	А	В	С	D	E	F	G	Н	I	J	K	L	М	W	X	Υ	E1	E2
Double Seat	Boxed	YM2	6	14	71W x 26.75D x 15H	4.4	61	3,098	3,460	3,656	3,847	4,044	4,241	4,457	4,673	4,928	5,257	5,651	6,046	6,432	6,828	4,892	5,359	6,865	7,494	9,196
	Rolled Front	YM2	5	14	71W x 26.75D x 15H	4.3	67	3,098	3,450	3,642	3,828	4,021	4,213	4,424	4,633	4,880	5,203	5,588	5,971	6,351	6,733	5,159	5,699	7,433	8,156	10,111
	Rolled Side	YM2	4	14	71W x 26.75D x 15H	5.5	67	3,098	3,552	3,797	4,035	4,281	4,526	4,796	5,068	5,385	5,797	6,290	6,783	7,268	7,758	5,159	5,699	7,433	8,156	10,111
Double Full Seat	Boxed	YM2	6	15	71W x 35.5D x 15H	5.5	72	4,050	4,502	4,748	4,986	5,235	5,480	5,749	6,020	6,338	6,751	7,243	7,734	8,221	8,713	6,162	6,713	8,492	9,231	11,232
	Rolled Front	YM2	5	15	71W x 35.5D x 15H	4.3	79	4,050	4,494	4,735	4,967	5,209	5,452	5,718	5,982	6,291	6,697	7,179	7,662	8,137	8,618	6,483	7,118	9,163	10,015	12,322
	Rolled Side	YM2	4	15	71W x 35.5D x 15H	5.5	79	4,050	4,502	4,748	4,986	5,235	5,480	5,749	6,020	6,338	6,751	7,243	7,734	8,221	8,713	6,483	7,118	9,163	10,015	12,322

To Order Select Below

YM24

Yoom Soft Rolled Side

See <u>page 9</u> for more information on rolled side specification.



32

Polished Aluminum.

MODULAR: SEATS

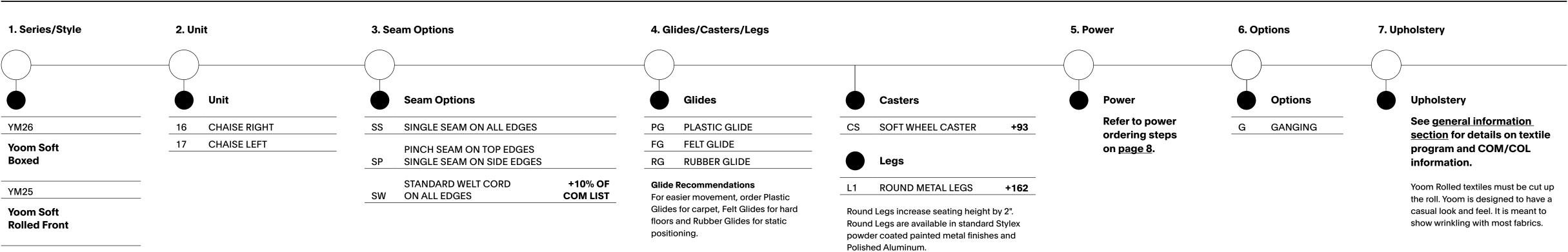
								Textile l	Upholster	y Grades												Leathe	r Upholste	ery Grades	S	
						СОМ	COL				COL															
TITLE		SERIES	STYLE	UNIT	DIMENSIONS	YDG	SQFT	СОМ	А	В	С	D	E	F	G	Н	I	J	K	L	М	W	X	Υ	E1	E2
Chaise Right	Boxed	YM2	6	16	71W x 35.5/26.75D x 15H	5.2	64	4,050	4,476	4,708	4,933	5,163	5,394	5,648	5,902	6,202	6,589	7,051	7,514	7,971	8,432	5,936	6,425	8,008	8,667	10,454
	Rolled Front	YM2	5	16	71W x 35.5/26.75D x 15H	5	70	4,050	4,467	4,694	4,912	5,140	5,366	5,613	5,862	6,157	6,534	6,987	7,439	7,887	8,340	6,202	6,762	8,570	9,323	11,361
	Rolled Side	YM2	4	16	71W x 35.5/26.75D x 15H	5.5	70	4,050	4,502	4,748	4,986	5,235	5,480	5,749	6,020	6,338	6,751	7,243	7,734	8,221	8,713	6,202	6,762	8,570	9,323	11,361
Chaise Left	Boxed	YM2	6	17	71W x 35.5/26.75D x 15H	5.2	64	4,050	4,476	4,708	4,933	5,163	5,394	5,648	5,902	6,202	6,589	7,051	7,514	7,971	8,432	5,936	6,425	8,008	8,667	10,454
	Rolled Front	YM2	5	17	71W x 35.5/26.75D x 15H	5	70	4,050	4,467	4,694	4,912	5,140	5,366	5,613	5,862	6,157	6,534	6,987	7,439	7,887	8,340	6,202	6,762	8,570	9,323	11,361
	Rolled Side	YM2	4	17	71W x 35.5/26.75D x 15H	5.5	70	4,050	4,502	4,748	4,986	5,235	5,480	5,749	6,020	6,338	6,751	7,243	7,734	8,221	8,713	6,202	6,762	8,570	9,323	11,361

To Order Select Below

YM24

Yoom Soft Rolled Side

See <u>page 9</u> for more information on rolled side specification.



MODULAR: SEATS

								Textile l	Upholster	y Grades												Leathe	r Upholste	ery Grade	S	
						СОМ	COL				COL															
TITLE		SERIES	STYLE	UNIT	DIMENSIONS	YDG	SQFT	СОМ	А	В	С	D	E	F	G	Н	I	J	K	L	М	W	Х	Υ	E1	E2
Quarter Round 36	Boxed	YM2	6	71	35.5W x 35.5D x 15H	2.2	59	2,421	2,574	2,660	2,745	2,831	2,917	3,011	3,103	3,214	3,347	3,502	3,666	3,825	3,978	3,915	4,304	5,557	6,082	7,496
	Rolled Front	YM2	5	71	35.5W x 35.5D x 15H	2.2	59	2,421	2,574	2,660	2,745	2,831	2,917	3,011	3,103	3,214	3,347	3,502	3,666	3,825	3,978	3,915	4,304	5,557	6,082	7,496
Quarter Round 40	Boxed	YM2	6	72	39.875W x 39.875D x 15H	3.3	63	2,688	2,918	3,047	3,174	3,303	3,432	3,573	3,711	3,877	4,076	4,309	4,555	4,793	5,023	4,299	4,719	6,070	6,636	8,161
	Rolled Front	YM2	5	72	39.875W x 39.875D x 15H	3.3	63	2,688	2,918	3,047	3,174	3,303	3,432	3,573	3,711	3,877	4,076	4,309	4,555	4,793	5,023	4,299	4,719	6,070	6,636	8,161
Quarter Round 44	Boxed	YM2	6	73	44.25W x 44.25D x 15H	3.3	81	3,038	3,268	3,397	3,524	3,653	3,782	3,923	4,061	4,227	4,426	4,659	4,905	5,143	5,373	5,088	5,623	7,343	8,062	10,004
	Rolled Front	YM2	5	73	44.25W x 44.25D x 15H	3.3	81	3,038	3,268	3,397	3,524	3,653	3,782	3,923	4,061	4,227	4,426	4,659	4,905	5,143	5,373	5,088	5,623	7,343	8,062	10,004

1. Series/Style 2. Unit 3. Seam Options 4. Glides/Casters/Legs 5. Options 6. Upholstery **Upholstery** Unit **Seam Options** Glides **Casters Options** See general information YM26 SS SINGLE SEAM ON ALL EDGES PG PLASTIC GLIDE CS SOFT WHEEL CASTER QUARTER ROUND 36 +93 G GANGING section for details on textile **QUARTER ROUND 40** 72 FG FELT GLIDE **Yoom Soft** PINCH SEAM ON TOP EDGES program and COM/COL **Boxed QUARTER ROUND 44** SINGLE SEAM ON SIDE EDGES 73 RG RUBBER GLIDE Legs information. STANDARD WELT CORD +10% OF Glide Recommendations L1 ROUND METAL LEGS +162 Yoom Rolled textiles must be cut up YM25 **COM LIST** SW ON ALL EDGES For easier movement, order Plastic the roll. Yoom is designed to have a Glides for carpet, Felt Glides for hard casual look and feel. It is meant to **Yoom Soft** Round Legs increase seating height by 2". floors and Rubber Glides for static Round Legs are available in standard Stylex show wrinkling with most fabrics. **Rolled Front** positioning. powder coated painted metal finishes and

To Order Select Below

Vertical seam is included in boxed and rolled front units.

Polished Aluminum.

MODULAR: SEATS

							Textile Upholstery Grades COL COL															Leathe	r Upholste	ery Grade	s	
						СОМ	COL				COL															
TITLE		SERIES	STYLE	UNIT	DIMENSIONS	YDG	SQFT	СОМ	А	В	С	D	E	F	G	Н	I	J	K	L	М	W	X	Υ	E1	E2
Half Round 62	Boxed	YM2	6	81	62.25W x 31.125D x 15H	3.3	86	3,751	3,981	4,110	4,237	4,366	4,495	4,636	4,774	4,940	5,139	5,372	5,618	5,856	6,086	5,948	6,520	8,363	9,134	11,214
	Rolled Front	YM2	5	81	62.25W x 31.125D x 15H	3.3	86	3,751	3,981	4,110	4,237	4,366	4,495	4,636	4,774	4,940	5,139	5,372	5,618	5,856	6,086	5,948	6,520	8,363	9,134	11,214
Half Round 71	Boxed	YM2	6	82	71W x 35.5D x 15H	4.4	92	4,253	4,559	4,731	4,901	5,072	5,245	5,433	5,616	5,838	6,104	6,415	6,743	7,060	7,367	6,596	7,207	9,173	9,995	12,214
	Rolled Front	YM2	5	82	71W x 35.5D x 15H	4.4	92	4,253	4,559	4,731	4,901	5,072	5,245	5,433	5,616	5,838	6,104	6,415	6,743	7,060	7,367	6,596	7,207	9,173	9,995	12,214

1. Series/Style 2. Unit 3. Seam Options 4. Glides/Casters/Legs 5. Options 6. Upholstery **Upholstery** Unit **Seam Options** Glides **Casters Options** See general information SS SINGLE SEAM ON ALL EDGES YM26 PG PLASTIC GLIDE HALF ROUND 62 CS SOFT WHEEL CASTER +93 G GANGING section for details on textile 83 HALF ROUND 71 FG FELT GLIDE **Yoom Soft** PINCH SEAM ON TOP EDGES program and COM/COL **Boxed** SINGLE SEAM ON SIDE EDGES RG RUBBER GLIDE Legs information. STANDARD WELT CORD +10% OF Glide Recommendations L1 ROUND METAL LEGS +162 Yoom Rolled textiles must be cut up YM25 **COM LIST** SW ON ALL EDGES For easier movement, order Plastic the roll. Yoom is designed to have a Glides for carpet, Felt Glides for hard casual look and feel. It is meant to **Yoom Soft** Round Legs increase seating height by 2". floors and Rubber Glides for static Round Legs are available in standard Stylex show wrinkling with most fabrics. **Rolled Front** positioning. powder coated painted metal finishes and

Vertical seams are included in boxed and rolled front units.

To Order Select Below

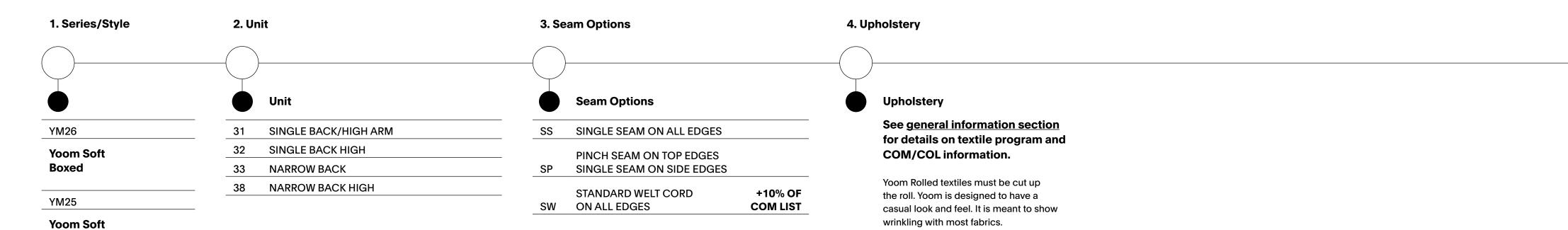
Polished Aluminum.

MODULAR: BACKS

								Textile U	Jpholster	y Grades												Leathe	r Upholste	ery Grade:	s	
						СОМ	COL				COL															
TITLE		SERIES	STYLE	UNIT	DIMENSIONS	YDG	SQFT	СОМ	А	В	С	D	E	F	G	Н	I	J	К	L	М	W	X	Υ	E1	E2
Single Back/ High Arm	Boxed	YM2	6	31	35.5W x 9.875D x 27.25H	2.2	30	1,193	1,372	1,471	1,567	1,664	1,764	1,872	1,980	2,106	2,270	2,468	2,667	2,859	3,056	2,059	2,284	3,008	3,313	4,132
	Rolled Front	YM2	5	31	35.5W x 9.875D x 27.25H	2.1	33	1,193	1,362	1,458	1,546	1,639	1,735	1,838	1,941	2,061	2,217	2,403	2,593	2,776	2,963	2,193	2,453	3,297	3,647	4,596
Single Back High	Boxed	YM2	6	32	35.5W x 9.875D x 35.25H	2.5	34	1,310	1,508	1,618	1,724	1,830	1,941	2,060	2,178	2,317	2,499	2,714	2,933	3,144	3,361	2,299	2,556	3,387	3,734	4,671
	Rolled Front	YM2	5	32	35.5W x 9.875D x 35.25H	2.3	37	1,310	1,502	1,606	1,705	1,808	1,909	2,023	2,139	2,270	2,446	2,650	2,858	3,062	3,270	2,444	2,738	3,688	4,085	5,158
Narrow Back	Boxed	YM2	6	33	26.75W x 9.875D x 27.25H	1.7	24	1,112	1,249	1,323	1,393	1,467	1,542	1,621	1,704	1,798	1,922	2,070	2,217	2,363	2,511	1,804	1,984	2,567	2,810	3,464
	Rolled Front	YM2	5	33	26.75W x 9.875D x 27.25H	2.1	26	1,112	1,283	1,377	1,467	1,560	1,656	1,760	1,858	1,981	2,139	2,324	2,512	2,698	2,884	1,902	2,109	2,771	3,048	3,795
Narrow Back High	Boxed	YM2	6	38	26.75W x 9.875D x 35.5H	1.8	23	1,285	1,427	1,506	1,581	1,658	1,737	1,819	1,905	2,006	2,136	2,288	2,444	2,596	2,751	2,266	2,521	3,346	3,687	4,616
	Rolled Front	YM2	5	38	26.75W x 9.875D x 35.5H	1.8	23	1,285	1,427	1,506	1,581	1,658	1,737	1,819	1,905	2,006	2,136	2,288	2,444	2,596	2,751	2,266	2,521	3,346	3,687	4,616

To Order Select Below

Rolled Front

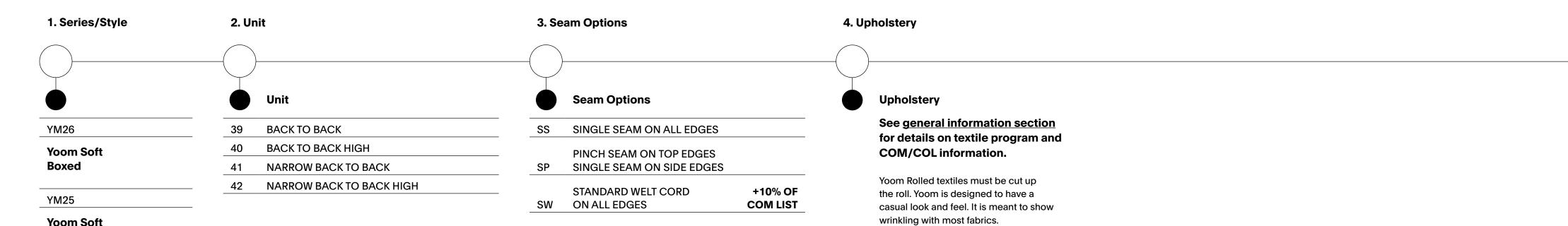


MODULAR: BACKS

								Textile l	Jpholster	y Grades												Leathe	r Upholste	ery Grade:	s	
						СОМ	COL				COL															
TITLE		SERIES	STYLE	UNIT	DIMENSIONS	YDG	SQFT	СОМ	А	В	С	D	E	F	G	Н	I	J	K	L	М	W	X	Υ	E1	E2
Back to Back	Boxed	YM2	6	39	35.5W x 11D x 27.25H	2.1	22	1,326	1,493	1,586	1,676	1,767	1,857	1,960	2,061	2,180	2,334	2,517	2,701	2,883	3,063	2,458	2,752	3,704	4,099	5,173
	Rolled Front	YM2	5	39	35.5W x 11D x 27.25H	2.1	22	1,326	1,493	1,586	1,676	1,767	1,857	1,960	2,061	2,180	2,334	2,517	2,701	2,883	3,063	2,458	2,752	3,704	4,099	5,173
Back to Back High	Boxed	YM2	6	40	35.5W x 11D x 35.25H	2.2	24	1,481	1,660	1,754	1,851	1,946	2,045	2,149	2,256	2,378	2,541	2,735	2,930	3,121	3,313	2,615	2,908	3,860	4,256	5,328
	Rolled Front	YM2	5	40	35.5W x 11D x 35.25H	2.2	24	1,481	1,660	1,754	1,851	1,946	2,045	2,149	2,256	2,378	2,541	2,735	2,930	3,121	3,313	2,615	2,908	3,860	4,256	5,328
Narrow Back to Back	Boxed	YM2	6	41	26.75W x 11D x 27.25H	1.6	18	1,326	1,449	1,518	1,582	1,653	1,717	1,794	1,869	1,955	2,068	2,205	2,339	2,473	2,607	2,458	2,752	3,704	4,099	5,173
	Rolled Front	YM2	5	41	26.75W x 11D x 27.25H	1.6	18	1,326	1,449	1,518	1,582	1,653	1,717	1,794	1,869	1,955	2,068	2,205	2,339	2,473	2,607	2,458	2,752	3,704	4,099	5,173
Narrow Back to Back High	Boxed	YM2	6	42	26.75W x 11D x 35.25H	1.6	23	1,481	1,622	1,700	1,775	1,853	1,930	2,014	2,100	2,201	2,332	2,482	2,638	2,790	2,945	2,615	2,908	3,860	4,256	5,328
	Rolled Front	YM2	5	42	26.75W x 11D x 35.25H	1.8	23	1,481	1,622	1,700	1,775	1,853	1,930	2,014	2,100	2,201	2,332	2,482	2,638	2,790	2,945	2,615	2,908	3,860	4,256	5,328

To Order Select Below

Yoom Soft Rolled Front

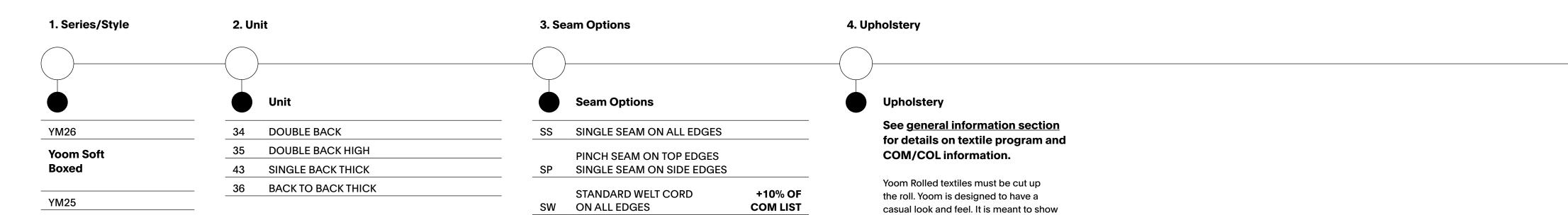


MODULAR: BACKS

									Textile	Upholster	y Grades												Leathe	r Upholste	ery Grade	5	
							СОМ	COL				COL															
TITLE		SERI	ES ST	TYLE	UNIT	DIMENSIONS	YDG	SQFT	СОМ	А	В	С	D	Е	F	G	Н	I	J	K	L	М	W	Х	Υ	E1	E2
Double Back	Boxe	d YM2	6		34	71W x 9.875D x 27.25H	4.4	53	2,224	2,584	2,783	2,973	3,170	3,368	3,584	3,799	4,053	4,384	4,778	5,173	5,560	5,954	3,764	4,167	5,464	6,003	7,466
	Rolle Fron		5		34	71W x 9.875D x 27.25H	4.1	57	2,224	2,558	2,742	2,918	3,099	3,281	3,481	3,683	3,918	4,220	4,586	4,952	5,309	5,673	3,984	4,446	5,923	6,540	8,209
Double Back High	Boxe	d YM2	6		35	71W x 9.875D x 35.25H	4.8	60	2,503	2,890	3,101	3,305	3,519	3,732	3,966	4,193	4,468	4,824	5,248	5,671	6,087	6,511	4,265	4,724	6,208	6,826	8,496
	Rolle Fron		5		35	71W x 9.875D x 35.25H	4.7	65	2,503	2,881	3,089	3,291	3,494	3,702	3,928	4,158	4,424	4,769	5,180	5,596	6,003	6,418	4,505	5,028	6,711	7,412	9,312
Single Back Thick	Boxe	d YM2	6		43	35.5W x 18.625D x 27.25H	3.3	75	1,982	2,212	2,341	2,468	2,597	2,726	2,867	3,005	3,171	3,370	3,603	3,849	4,087	4,317	3,886	4,382	5,979	6,647	8,450
	Rolle Fron		5		43	35.5W x 18.625D x 27.25H	3.3	75	1,982	2,212	2,341	2,468	2,597	2,726	2,867	3,005	3,171	3,370	3,603	3,849	4,087	4,317	3,886	4,382	5,979	6,647	8,450
Back to Back Thick	Boxe	d YM2	6		36	35.5W x 19.75D x 27.25H	3.3	35	1,508	1,780	1,928	2,071	2,218	2,365	2,529	2,689	2,881	3,128	3,425	3,720	4,011	4,306	2,537	2,804	3,667	4,026	5,001
	Rolle		5		36	35.5W x 11D x 27.25H	3.2	38	1,508	1,772	1,916	2,051	2,195	2,338	2,495	2,650	2,836	3,076	3,361	3,647	3,927	4,213	2,663	2,963	3,931	4,334	5,428

To Order Select Below

Yoom Soft Rolled Front



wrinkling with most fabrics.

MODULAR: ARMS

								Textile l	Upholster	y Grades												Leathe	r Upholste	ery Grades	5	
						СОМ	COL				COL															
TITLE		SERIES	STYLE	UNIT	DIMENSIONS	YDG	SQFT	СОМ	Α	В	С	D	E	F	G	Н	I	J	K	L	М	W	Х	Υ	E1	E2
Corner Back	Boxed	YM2	6	37	35.5W x 35.5D x 27.25H	3.5	45	1,905	2,195	2,354	2,506	2,664	2,822	2,994	3,167	3,371	3,633	3,949	4,265	4,574	4,889	3,239	3,585	4,703	5,172	6,430
	Rolled Front	YM2	5	37	35.5W x 35.5D x 27.25H	3.3	50	1,905	2,187	2,339	2,488	2,641	2,792	2,960	3,127	3,323	3,580	3,886	4,190	4,493	4,796	3,433	3,830	5,113	5,648	7,095
Single Arm Low	Boxed	YM2	6	51	35.5W x 9.875D x 23.25H	1.9	30	992	1,147	1,231	1,312	1,396	1,478	1,571	1,663	1,772	1,909	2,077	2,244	2,412	2,578	1,860	2,088	2,815	3,123	3,943
	Rolled Front	YM2	5	51	35.5W x 9.875D x 23.25H	1.9	33	992	1,147	1,231	1,312	1,396	1,478	1,571	1,663	1,772	1,909	2,077	2,244	2,412	2,578	1,990	2,253	3,089	3,438	4,384
Single Arm Low Wide	Boxed	YM2	6	52	35.5W x 18.625D x 22.25H	2.2	52	1,832	1,985	2,071	2,156	2,242	2,328	2,422	2,514	2,625	2,758	2,913	3,077	3,236	3,389	3,150	3,494	4,600	5,062	6,310
	Rolled Front	YM2	5	52	35.5W x 18.625D x 22.25H	2.2	52	1,832	1,985	2,071	2,156	2,242	2,328	2,422	2,514	2,625	2,758	2,913	3,077	3,236	3,389	3,150	3,494	4,600	5,062	6,310

To Order Select Below

1. Series/Style 2. Unit Unit YM26 37 CORNER BACK Yoom Soft 51 SINGLE ARM LOW

SINGLE ARM LOW WIDE

For Modular Single High Arm, refer to

Single Back/Single Arm style on Page 34.

Yoom Soft Rolled Front

Boxed

YM25

3. Seam Options

Seam Options

SS SINGLE SEAM ON ALL EDGES

PINCH SEAM ON TOP EDGES

SP SINGLE SEAM ON SIDE EDGES

STANDARD WELT CORD SW ON ALL EDGES +10% OF COM LIST

4. Upholstery

Upholstery

See general information section for details on textile program and COM/COL information.

Yoom Rolled textiles must be cut up the roll. Yoom is designed to have a casual look and feel. It is meant to show wrinkling with most fabrics.

PRE-CONFIGURED: SINGLE CHAIR

								Textile	Upholster	y Grades												Leather	r Upholste	ery Grades	5	
						СОМ	COL				COL															
TITLE		SERIES	STYLE	UNIT	DIMENSIONS	YDG	SQFT	СОМ	А	В	С	D	E	F	G	Н	I	J	K	L	М	W	X	Υ	E1	E2
Single Chair Armless	Boxed	YM2	6	113100	35.5W x 35.5D x 27.25H	4.5	65	3,020	3,407	3,619	3,824	4,036	4,246	4,479	4,712	4,985	5,340	5,765	6,187	6,606	7,027	4,937	5,434	7,042	7,712	9,528
	Rolled Front	YM2	5	113100	35.5W x 35.5D x 27.25H	4.4	73	3,020	3,387	3,593	3,786	3,987	4,190	4,414	4,636	4,894	5,231	5,633	6,042	6,437	6,840	5,253	5,833	7,711	8,494	10,613
Single Chair High Both Arms	Boxed	YM2	6	113131P	53W x 35.5D x 27.25H	8.8	124	5,406	6,151	6,561	6,958	7,364	7,774	8,223	8,672	9,197	9,880	10,701	11,521	12,324	13,139	9,055	10,002	13,058	14,338	17,792
	Rolled Front	YM2	5	113131P	53W x 35.5D x 27.25H	8.5	138	5,406	6,111	6,509	6,878	7,265	7,660	8,090	8,518	9,016	9,665	10,439	11,228	11,989	12,766	9,639	10,739	14,305	15,788	19,805
Single Chair High Left Arm	Boxed	YM2	6	113131L	44.25W x 35.5D x 27.25H	6.8	95	4,213	4,779	5,090	5,391	5,700	6,010	6,351	6,692	7,091	7,610	8,233	8,854	9,465	10,083	6,996	7,718	10,050	11,025	13,660
	Rolled Front	YM2	5	113131L	44.25W x 35.5D x 27.25H	6.4	105	4,213	4,749	5,051	5,332	5,626	5,925	6,252	6,577	6,955	7,448	8,036	8,635	9,213	9,803	7,446	8,286	11,008	12,141	15,209
Single Chair High Right Arm	Boxed	YM2	6	113131R	44.25W x 35.5D x 27.25H	6.8	95	4,213	4,779	5,090	5,391	5,700	6,010	6,351	6,692	7,091	7,610	8,233	8,854	9,465	10,083	6,996	7,718	10,050	11,025	13,660
	Rolled Front	YM2	5	113131R	44.25W x 35.5D x 27.25H	6.4	105	4,213	4,749	5,051	5,332	5,626	5,925	6,252	6,577	6,955	7,448	8,036	8,635	9,213	9,803	7,446	8,286	11,008	12,141	15,209

To Order Select Below 1. Series/Style 3. Seam Options 4. Glides/Casters/Legs 2. Unit 7. Upholstery 5. Power 6. Options Unit **Seam Options** Glides **Casters Options Upholstery** Power See general information **Refer to power** YM26 SINGLE SEAM ON ALL EDGES PG PLASTIC GLIDE GANGING CS SOFT WHEEL CASTER +93 SINGLE CHAIR, ordering steps section for details on textile ARMLESS FG FELT GLIDE 113100 **Yoom Soft** PINCH SEAM ON TOP EDGES on <u>page 8</u>. program and COM/COL **Boxed** SINGLE SEAM ON SIDE EDGES RG RUBBER GLIDE Legs information. SINGLE CHAIR, 113131P HIGH BOTH ARMS STANDARD WELT CORD +10% OF **Glide Recommendations** ROUND METAL LEGS +162 Yoom Rolled textiles must be cut up YM25 **COM LIST** SW ON ALL EDGES For easier movement, order Plastic the roll. Yoom is designed to have a SINGLE CHAIR, Glides for carpet, Felt Glides for hard Round Legs increase seating height by 2". **Yoom Soft** casual look and feel. It is meant to 113131L HIGH LEFT ARM

floors and Rubber Glides for static

positioning.

Rolled Front

SINGLE CHAIR,

113131R HIGH RIGHT ARM

Round Legs are available in standard Stylex

powder coated painted metal finishes and

Polished Aluminum.

show wrinkling with most fabrics.

PRE-CONFIGURED: SINGLE CHAIR

								Textile l	Jpholster •	y Grades												Leathe	r Upholste	ery Grades		
						СОМ	COL				COL															
TITLE		SERIES	STYLE	UNIT	DIMENSIONS	YDG	SQFT	СОМ	А	В	С	D	E	F	G	Н	I	J	K	L	М	W	X	Υ	E1	E2
Single Chair Low Both Arms	Boxed	YM2	6	113151P	53W x 35.5D x 27.25H	8.3	124	5,004	5,701	6,081	6,448	6,828	7,202	7,621	8,038	8,529	9,158	9,919	10,675	11,430	12,183	8,657	9,610	12,672	13,958	17,414
	Rolled Front	YM2	5	113151P	53W x 35.5D x 27.25H	8	138	5,004	5,681	6,055	6,410	6,779	7,146	7,556	7,962	8,438	9,049	9,787	10,530	11,261	11,996	9,233	10,339	13,889	15,370	19,381
Single Chair Low Left Arm	Boxed	YM2	6	113151L	44.25W x 35.5D x 27.25H	6.4	95	4,012	4,554	4,850	5,136	5,432	5,724	6,050	6,375	6,757	7,249	7,842	8,431	9,018	9,605	6,797	7,522	9,857	10,835	13,471
	Rolled Front	YM2	5	113151L	44.25W x 35.5D x 27.25H	6.2	105	4,012	4,534	4,824	5,098	5,383	5,668	5,985	6,299	6,666	7,140	7,710	8,286	8,849	9,418	7,243	8,086	10,800	11,932	14,997
Single Chair Low Right Arm	Boxed	YM2	6	113151R	44.25W x 35.5D x 27.25H	6.4	95	4,012	4,554	4,850	5,136	5,432	5,724	6,050	6,375	6,757	7,249	7,842	8,431	9,018	9,605	6,797	7,522	9,857	10,835	13,471
	Rolled Front	YM2	5	113151R	44.25W x 35.5D x 27.25H	6.2	105	4,012	4,534	4,824	5,098	5,383	5,668	5,985	6,299	6,666	7,140	7,710	8,286	8,849	9,418	7,243	8,086	10,800	11,932	14,997

To Order Select Below 3. Seam Options 2. Unit 7. Upholstery 1. Series/Style 4. Glides/Casters/Legs 5. Power 6. Options Unit **Seam Options** Glides **Casters Options Upholstery** Power See general information **Refer to power** YM26 SINGLE SEAM ON ALL EDGES PG PLASTIC GLIDE CS SOFT WHEEL CASTER GANGING +93 SINGLE CHAIR, ordering steps section for details on textile FG FELT GLIDE 113151P LOW BOTH ARMS **Yoom Soft** PINCH SEAM ON TOP EDGES on <u>page 8</u>. program and COM/COL **Boxed** SINGLE SEAM ON SIDE EDGES RG RUBBER GLIDE Legs information. SINGLE CHAIR, 113151L LOW LEFT ARM STANDARD WELT CORD +10% OF Glide Recommendations L1 ROUND METAL LEGS +162 Yoom Rolled textiles must be cut up YM25 **COM LIST** SW ON ALL EDGES For easier movement, order Plastic the roll. Yoom is designed to have a SINGLE CHAIR, Glides for carpet, Felt Glides for hard Round Legs increase seating height by 2". **Yoom Soft** casual look and feel. It is meant to 113151R LOW RIGHT ARM floors and Rubber Glides for static Round Legs are available in standard Stylex show wrinkling with most fabrics. **Rolled Front** powder coated painted metal finishes and

PRE-CONFIGURED: SINGLE FULL CHAIR

								Textile	Upholster	y Grades												Leather	Upholste	ery Grades	;	
						СОМ	COL				COL															
TITLE		SERIES	STYLE	UNIT	DIMENSIONS	YDG	SQFT	СОМ	А	В	С	D	E	F	G	Н	I	J	K	L	М	W	X	Υ	E1	E2
Single Full Chair Armless	Boxed	YM2	6	123100	35.5W x 44.25D x 27.25H	5.5	73	3,498	3,948	4,194	4,431	4,677	4,925	5,194	5,465	5,780	6,193	6,686	7,182	7,664	8,156	5,638	6,196	7,992	8,744	10,772
	Rolled Front	YM2	5	123100	35.5W x 44.25D x 27.25H	5.3	81	3,498	3,938	4,181	4,410	4,652	4,896	5,160	5,426	5,735	6,140	6,621	7,108	7,581	8,063	5,968	6,611	8,690	9,553	11,896
Single Full Chair High Both Arms	Boxed	YM2	6	123131P	53W x 44.25D x 27.25H	9.7	132	5,884	6,692	7,136	7,565	8,005	8,453	8,938	9,425	9,992	10,733	11,622	12,516	13,382	14,268	9,756	10,764	14,008	15,370	19,036
	Rolled Front	YM2	5	123131P	53W x 44.25D x 27.25H	9.4	146	5,884	6,662	7,097	7,502	7,930	8,366	8,836	9,308	9,857	10,574	11,427	12,294	13,133	13,989	10,354	11,517	15,284	16,847	21,088
Single Full Chair High Left Arm	Boxed	YM2	6	123131L	44.25W x 44.25D x 27.25H	7.4	102	4,691	5,320	5,665	5,998	6,341	6,689	7,066	7,445	7,886	8,463	9,154	9,849	10,523	11,212	7,697	8,480	11,000	12,057	14,904
	Rolled Front	YM2	5	123131L	44.25W x 44.25D x 27.25H	7.3	113	4,691	5,300	5,639	5,956	6,291	6,631	6,998	7,367	7,796	8,357	9,024	9,701	10,357	11,026	8,161	9,064	11,987	13,200	16,492
Single Full Chair High Right Arm	Boxed	YM2	6	123131R	44.25W x 44.25D x 27.25H	7.4	102	4,691	5,320	5,665	5,998	6,341	6,689	7,066	7,445	7,886	8,463	9,154	9,849	10,523	11,212	7,697	8,480	11,000	12,057	14,904
	Rolled Front	YM2	5	123131R	44.25W x 44.25D x 27.25H	7.3	113	4,691	5,300	5,639	5,956	6,291	6,631	6,998	7,367	7,796	8,357	9,024	9,701	10,357	11,026	8,161	9,064	11,987	13,200	16,492

To Order Select Below 1. Series/Style 3. Seam Options 4. Glides/Casters/Legs 2. Unit 7. Upholstery 5. Power 6. Options Unit **Seam Options** Glides **Casters Options Upholstery** Power See general information Refer to power YM26 PG PLASTIC GLIDE GANGING SINGLE SEAM ON ALL EDGES CS SOFT WHEEL CASTER +93 SINGLE FULL CHAIR, ordering steps section for details on textile FG FELT GLIDE 123100 ARMLESS **Yoom Soft** PINCH SEAM ON TOP EDGES on <u>page 8</u>. program and COM/COL **Boxed** SINGLE SEAM ON SIDE EDGES RG RUBBER GLIDE Legs information. SINGLE FULL CHAIR, 123131P HIGH BOTH ARMS STANDARD WELT CORD +10% OF **Glide Recommendations** ROUND METAL LEGS +162 Yoom Rolled textiles must be cut up YM25 **COM LIST** SW ON ALL EDGES For easier movement, order Plastic the roll. Yoom is designed to have a SINGLE FULL CHAIR, Glides for carpet, Felt Glides for hard Round Legs increase seating height by 2". **Yoom Soft** casual look and feel. It is meant to 123131L HIGH LEFT ARM floors and Rubber Glides for static Round Legs are available in standard Stylex show wrinkling with most fabrics.

Rolled Front

SINGLE FULL CHAIR,

123131R HIGH RIGHT ARM

powder coated painted metal finishes and

PRE-CONFIGURED: SINGLE FULL CHAIR

								Textile l	Jpholster	y Grades												Leathe	r Upholste	ry Grades		
						COM	COL				COL															
TITLE		SERIES	STYLE	UNIT	DIMENSIONS	YDG	SQFT	СОМ	А	В	С	D	E	F	G	Н	I	J	K	L	М	W	Х	Υ	E1	E2
Single Full Chair Low Both Arms	Boxed	YM2	6	123151P	53W x 44.25D x 27.25H	9.2	132	5,482	6,242	6,656	7,055	7,469	7,881	8,336	8,791	9,324	10,011	10,840	11,670	12,488	13,312	9,358	10,372	13,622	14,990	18,658
	Rolled Front	YM2	5	123151P	53W x 44.25D x 27.25H	8.8	146	5,482	6,232	6,643	7,034	7,444	7,852	8,302	8,752	9,279	9,958	10,775	11,596	12,405	13,219	9,948	11,117	14,868	16,429	20,664
Single Full Chair Low Left Arm	Boxed	YM2	6	123151L	44.25W x 44.25D x 27.25H	7.3	103	4,490	5,095	5,425	5,743	6,073	6,403	6,765	7,128	7,552	8,102	8,763	9,426	10,076	10,734	7,498	8,284	10,807	11,867	14,715
	Rolled Front	YM2	5	123151L	44.25W x 44.25D x 27.25H	7	113	4,490	5,085	5,412	5,722	6,048	6,374	6,731	7,089	7,507	8,049	8,698	9,352	9,993	10,641	7,958	8,864	11,779	12,991	16,280
Single Full Chair Low Right Arm	Boxed	YM2	6	123151R	44.25W x 44.25D x 27.25H	7.3	103	4,490	5,095	5,425	5,743	6,073	6,403	6,765	7,128	7,552	8,102	8,763	9,426	10,076	10,734	7,498	8,284	10,807	11,867	14,715
	Rolled Front	YM2	5	123151R	44.25W x 44.25D x 27.25H	7	113	4,490	5,085	5,412	5,722	6,048	6,374	6,731	7,089	7,507	8,049	8,698	9,352	9,993	10,641	7,958	8,864	11,779	12,991	16,280

To Order Select Below 3. Seam Options 2. Unit 7. Upholstery 1. Series/Style 4. Glides/Casters/Legs 5. Power 6. Options Unit **Seam Options** Glides **Casters Options Upholstery** Power See general information **Refer to power** YM26 PG PLASTIC GLIDE CS SOFT WHEEL CASTER SINGLE SEAM ON ALL EDGES +93 GANGING SINGLE FULL CHAIR, ordering steps section for details on textile 123151P LOW BOTH ARMS FG FELT GLIDE **Yoom Soft** PINCH SEAM ON TOP EDGES on <u>page 8</u>. program and COM/COL **Boxed** SINGLE SEAM ON SIDE EDGES RG RUBBER GLIDE Legs information. SINGLE FULL CHAIR, 123151L LOW LEFT ARM STANDARD WELT CORD +10% OF **Glide Recommendations** ROUND METAL LEGS +162 Yoom Rolled textiles must be cut up YM25 **COM LIST** SW ON ALL EDGES For easier movement, order Plastic the roll. Yoom is designed to have a SINGLE FULL CHAIR, Glides for carpet, Felt Glides for hard Round Legs increase seating height by 2". **Yoom Soft** casual look and feel. It is meant to 123151R LOW RIGHT ARM floors and Rubber Glides for static Round Legs are available in standard Stylex show wrinkling with most fabrics. **Rolled Front** powder coated painted metal finishes and

PRE-CONFIGURED: DOUBLE CHAIR

								Textile U	Jpholster [*]	y Grades												Leather	Upholste	ry Grades	;	
						COM	COL				COL															
TITLE		SERIES	STYLE	UNIT	DIMENSIONS	YDG	SQFT	СОМ	А	В	С	D	E	F	G	Н	I	J	K	L	М	W	X	Υ	E1	E2
Double Chair Armless	Boxed	YM2	6	143400	71W x 35.5D x 27.25H	8.6	114	5,322	6,044	6,439	6,820	7,214	7,609	8,041	8,472	8,981	9,641	10,429	11,219	11,992	12,782	8,656	9,526	12,329	13,497	16,662
	Rolled Front	YM2	5	143400	71W x 35.5D x 27.25H	8.3	125	5,322	6,008	6,384	6,746	7,120	7,494	7,905	8,316	8,798	9,423	10,174	10,923	11,660	12,406	9,143	10,145	13,356	14,696	18,320
Double Chair High Both Arms	Boxed	YM2	6	143431P	88.5W x 35.5D x 27.25H	12.8	173	7,708	8,788	9,381	9,954	10,542	11,137	11,785	12,432	13,193	14,181	15,365	16,553	17,710	18,894	12,774	14,094	18,345	20,123	24,926
	Rolled Front	YM2	5	143431P	88.5W x 35.5D x 27.25H	12.3	190	7,708	8,732	9,300	9,838	10,398	10,964	11,581	12,198	12,920	13,857	14,980	16,109	17,212	18,332	13,529	15,051	19,950	21,990	27,512
Double Chair Low Both Arms	Boxed	YM2	6	143451P	88.5W x 35.5D x 27.25H	12.2	173	7,306	8,338	8,901	9,444	10,006	10,565	11,183	11,798	12,525	13,459	14,583	15,707	16,816	17,938	12,376	13,702	17,959	19,743	24,548
	Rolled Front	YM2	5	143451P	88.5W x 35.5D x 27.25H	11.9	190	7,306	8,302	8,846	9,370	9,912	10,450	11,047	11,642	12,342	13,241	14,328	15,411	16,484	17,562	13,123	14,651	19,534	21,572	27,088

To Order Select Below 3. Seam Options 2. Unit 7. Upholstery 1. Series/Style 4. Glides/Casters/Legs 5. Power 6. Options Unit **Seam Options** Glides **Casters Options Upholstery** Power See general information **Refer to power** YM26 SINGLE SEAM ON ALL EDGES PG PLASTIC GLIDE CS SOFT WHEEL CASTER +93 GANGING DOUBLE CHAIR, ordering steps section for details on textile 143400 ARMLESS FG FELT GLIDE **Yoom Soft** PINCH SEAM ON TOP EDGES on <u>page 8</u>. program and COM/COL **Boxed** SINGLE SEAM ON SIDE EDGES RG RUBBER GLIDE Legs information. DOUBLE CHAIR, 143431P HIGH BOTH ARMS STANDARD WELT CORD +10% OF Glide Recommendations L1 ROUND METAL LEGS +162 Yoom Rolled textiles must be cut up YM25 **COM LIST** SW ON ALL EDGES For easier movement, order Plastic DOUBLE CHAIR, the roll. Yoom is designed to have a Glides for carpet, Felt Glides for hard Round Legs increase seating height by 2". **Yoom Soft** casual look and feel. It is meant to LOW BOTH ARMS 143451P floors and Rubber Glides for static Round Legs are available in standard Stylex show wrinkling with most fabrics. **Rolled Front** positioning. powder coated painted metal finishes and

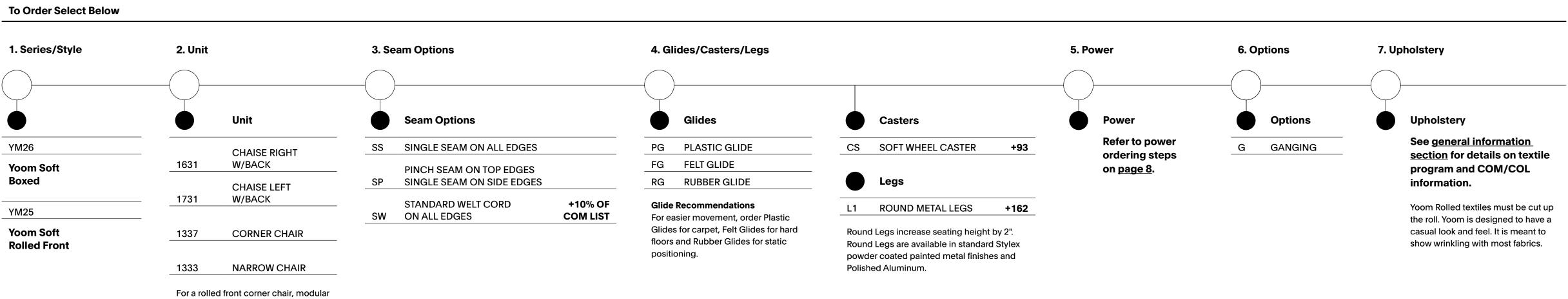
PRE-CONFIGURED: DOUBLE FULL CHAIR

								Textile l	Jpholster	y Grades												Leather	Upholste	ry Grades	;	
						СОМ	COL				COL															
TITLE		SERIES	STYLE	UNIT	DIMENSIONS	YDG	SQFT	СОМ	А	В	С	D	E	F	G	Н	I	J	К	L	М	W	X	Υ	E1	E2
Double Full Chair Armless	Boxed	YM2	6	153400	71W x 44.25D x 27.25H	9.7	125	6,274	7,086	7,531	7,959	8,405	8,848	9,333	9,819	10,391	11,135	12,021	12,907	13,781	14,667	9,926	10,880	13,956	15,234	18,698
	Rolled Front	YM2	5	153400	71W x 44.25D x 27.25H	9.4	137	6,274	7,052	7,477	7,885	8,308	8,733	9,199	9,665	10,209	10,917	11,765	12,614	13,446	14,291	10,467	11,564	15,086	16,555	20,531
Double Full Chair High Both Arms	Boxed	YM2	6	153431P	90W x 44.25D x 27.25H	13.9	184	8,660	9,830	10,473	11,093	11,733	12,376	13,077	13,779	14,603	15,675	16,957	18,241	19,499	20,779	14,044	15,448	19,972	21,860	26,962
	Rolled Front	YM2	5	153431P	90W x 44.25D x 27.25H	13.5	202	8,660	9,776	10,393	10,977	11,586	12,203	12,875	13,547	14,331	15,351	16,571	17,800	18,998	20,217	14,853	16,470	21,680	23,849	29,723
Double Full Chair Low Both Arms	Boxed	YM2	6	153451P	90W x 44.25D x 27.25H	13.3	184	8,258	9,380	9,993	10,583	11,197	11,804	12,475	13,145	13,935	14,953	16,175	17,395	18,605	19,823	13,646	15,056	19,586	21,480	26,584
	Rolled Front	YM2	5	153451P	90W x 44.25D x 27.25H	13	202	8,258	9,346	9,939	10,509	11,100	11,689	12,341	12,991	13,753	14,735	15,919	17,102	18,270	19,447	14,447	16,070	21,264	23,431	29,299

To Order Select Below 3. Seam Options 2. Unit 7. Upholstery 1. Series/Style 4. Glides/Casters/Legs 5. Power 6. Options Unit **Seam Options** Glides **Casters Options Upholstery** Power See general information Refer to power YM26 PG PLASTIC GLIDE CS SOFT WHEEL CASTER SINGLE SEAM ON ALL EDGES +93 GANGING DOUBLE FULL CHAIR, ordering steps section for details on textile 153400 ARMLESS FG FELT GLIDE **Yoom Soft** PINCH SEAM ON TOP EDGES on <u>page 8</u>. program and COM/COL **Boxed** SINGLE SEAM ON SIDE EDGES RG RUBBER GLIDE Legs information. DOUBLE FULL CHAIR, 153431P HIGH BOTH ARMS STANDARD WELT CORD +10% OF **Glide Recommendations** ROUND METAL LEGS +162 Yoom Rolled textiles must be cut up YM25 **COM LIST** SW ON ALL EDGES For easier movement, order Plastic the roll. Yoom is designed to have a DOUBLE FULL CHAIR, Glides for carpet, Felt Glides for hard Round Legs increase seating height by 2". **Yoom Soft** casual look and feel. It is meant to LOW BOTH ARMS 153451P floors and Rubber Glides for static Round Legs are available in standard Stylex show wrinkling with most fabrics. **Rolled Front** powder coated painted metal finishes and

PRE-CONFIGURED: CHAISE, CORNER, & NARROW CHAIR

								Textile !	Jpholster	y Grades												Leathe	r Upholste	ery Grades	•	
						СОМ	COL				COL															
TITLE		SERIES	STYLE	UNIT	DIMENSIONS	YDG	SQFT	СОМ	А	В	С	D	E	F	G	Н	I	J	K	L	М	W	X	Υ	E1	E2
Chaise Right w/Back	Boxed	YM2	6	1631	71W x 35.5D x 27.25H	7.4	94	5,243	5,848	6,179	6,500	6,827	7,158	7,520	7,882	8,308	8,859	9,519	10,181	10,830	11,488	7,995	8,709	11,016	11,980	14,586
	Rolled Front	YM2	5	1631	71W x 35.5D x 27.25H	7.2	103	5,243	5,829	6,152	6,458	6,779	7,101	7,451	7,803	8,218	8,751	9,390	10,032	10,663	11,303	8,395	9,215	11,867	12,970	15,957
Chaise Left w/Back	Boxed	YM2	6	1731	71W x 35.5D x 27.25H	7.4	94	5,243	5,848	6,179	6,500	6,827	7,158	7,520	7,882	8,308	8,859	9,519	10,181	10,830	11,488	7,995	8,709	11,016	11,980	14,586
	Rolled Front	YM2	5	1731	71W x 35.5D x 27.25H	7.2	103	5,243	5,829	6,152	6,458	6,779	7,101	7,451	7,803	8,218	8,751	9,390	10,032	10,663	11,303	8,395	9,215	11,867	12,970	15,957
Corner Chair	Boxed	YM2	6	1337	35.5W x 35.5D x 27.25H	5	75	3,413	3,840	4,071	4,296	4,527	4,760	5,013	5,266	5,566	5,951	6,415	6,881	7,334	7,797	5,603	6,176	8,009	8,780	10,850
Narrow Chair	Boxed	YM2	6	1333	26.75W x 35.5D x 27.25H	3.3	53	2,620	2,894	3,040	3,183	3,330	3,480	3,640	3,803	3,993	4,240	4,536	4,833	5,123	5,419	4,168	4,575	5,873	6,418	7,884
	Rolled Front	YM2	5	1333	26.75W x 35.5D x 27.25H	4	57	2,620	2,954	3,138	3,313	3,494	3,679	3,882	4,075	4,314	4,619	4,982	5,348	5,709	6,072	4,365	4,838	6,314	6,931	8,598



pieces **YM913** (boxed single narrow seat) and **YM837** (rolled front corner back) should be used together.

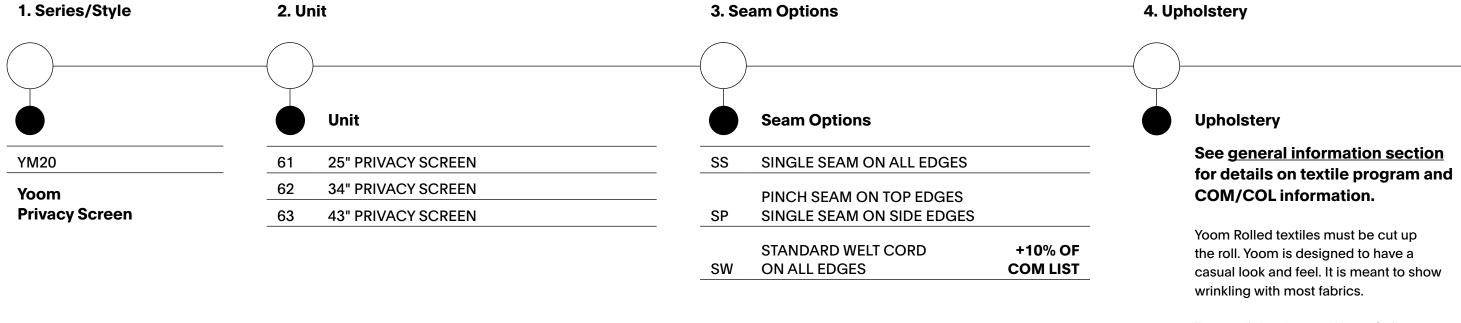


MODULAR: PRIVACY SCREEN

Textile Upholstery Grades

					СОМ														
TITLE	SERIES	STYLE	UNIT	DIMENSIONS	YDG	СОМ	А	В	С	D	E	F	G	Н	1	J	К	L	M
25in Privacy Screen	YM2	0	61	26.75W x 1.625D x 45H	2.2	1,091	1,270	1,367	1,461	1,557	1,655	1,760	1,868	1,990	2,152	2,344	2,538	2,728	2,921
34in Privacy Screen	YM2	0	62	35.5W x 1.625D x 45H	3	1,403	1,642	1,774	1,901	2,031	2,162	2,306	2,448	2,618	2,835	3,097	3,358	3,615	3,875
43in Privacy Screen	YM2	0	63	44.25W x 1.625D x 45H	3.8	1,715	2,018	2,182	2,340	2,505	2,670	2,851	3,032	3,244	3,517	3,847	4,176	4,499	4,827

To Order Select Below



To specify leather, use Yoom Soft found on page 31.



MODULAR: TABLE

Solid Wood Finishes

TITLE	SERIES	STYLE	UNIT	DIMENSIONS	MAPLE	OAK	WALNUT	BLACK
Small Table	YM2	3	01	35W x 17D x 11.5H	2,759	3,408	3,787	3,010
arge Table	YM2	3	02	35W x 35D x 11.5H	3,248	3,761	4,239	3,268

To Order Select Below

