STYLEXModel: Cove with 4 Blade Base Lounge *Refer to P.4 for model variations

Tools Required

Safety Glasses 3/8 Allen Wrench Phillips Screwdriver



Disassembly and Recycling Document Disassembly Time: 5min / No Special Training Required



Breakdown Steps

1. Turn the chair on its back to reveal the aluminum 4 blade base. Unscrew the 4 bolts holding the base assembly to the chair. (Figure A1)

2. After removing the base from the chair, unscrew the bolt from the bottom of the base, seperating the base and the cylinder. (Figure B1)












- Lounge Yoke
- Material: Aluminum





- Lounge Cylinder
- Material: Steel

x1 **3**



- Lounge 4 Blade Base
- Material: Aluminum

x1 **ஃ**



- Socket Head Shoulder Screw
- Material: Steel

x4 ♠

TITI

STYLEX

Model: Cove with 4 Blade Base Ottoman *Refer to P.3 for model variations

Tools Required

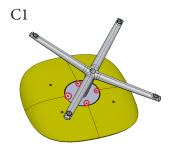
Safety Glasses 3/8 Allen Wrench Phillips Screwdriver






Breakdown Steps

 Turn the ottoman on its back to reveal the aluminum 4 blade base. Unscrew the 4 bolts holding the base assembly to the ottoman. (Figure C1)




2. After removing the base from the chair, unscrew the bolt from the bottom of the base, seperating the base and the column. (Figure D1)



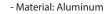




- Ottoman Seat Shell - Material: Plywood, Foam



- Ottoman Colum Plate





- Ottoman 4 Blade Base
- Material: Aluminum





- Socket Head Shoulder Screw
- Material: Steel



STYLEX Model: Cove with Sled Base *Refer to P.4 for model variations

Tools Required

Safety Glasses 3/8 Allen Wrench Phillips Screwdriver



Disassembly and Recycling Document Disassembly Time: 5min / No Special Training Required



Breakdown Steps

1. Turn the chair on its back to reveal the sled base. Unscrew the 4 bolts holding the base assembly to the chair. (Figure E1) Disassembly steps are similar for lounge and ottoman units.



- Lounge Seat Shell

- Material: Plywood, Foam



- Lounge Sled Base

- Material: Aluminum





- Socket Head Shoulder Screw

- Material: Steel





Chair Variations

Cove Chair:

Follow similar disassembly instructions for chair variations. All Cove lounge units have three base options:

- 4 Blade Base (Figure G1).
- Wood 4 Blade Base (Figure G2).
- Sled Frame (Figure G3).

Ottomans have two base options:

- 4 Blade Base (Figure H1).
- Sled Frame (Figure H2).

Disassembly and Recycling Document Disassembly Time: 5min / No Special Training Required



